

High yields • Thin-film module with maximum efficiency thanks to CIGSe absorbers

· Positive output tolerance (+5/-0 W) and verified low-light performance

Attractive · Anthracite with pinstripes: The elegant alternative for solar construction

Quality made in Germany

Soltecture's production follows the high quality standards ISO 9001. The company manufactures exclusively CIGSebased thin-film solar modules and has its headquarters in Berlin.

The uniformly black glass surfaces provide visible proof of the quality and make the modules among the most attractive on the market. As a German quality manufacturer, we have been producing and selling our solar modules since 2005. We place particular importance on the reliability and long-term stability of our solar modules and subject our products to quality tests that are more stringent than those required by the commonly applied IEC standard 61646.

Our modules are particularly suitable for:

Solar power system operators with demanding architectural requirements and high quality awareness.

About Soltecture GmbH

Based in Berlin, Soltecture is a leading manufacturer of CIGSe-based thin-film solar modules and a provider of comprehensive system solutions for solar construction. Whether for large commercial roofs or single-family homes, Soltecture offers suitable modules and systems for all kinds of roofs. The company is the exclusive partner of the Helmholtz Centre Berlin, Europe's largest research institute for thin film photovoltaics.



LINION F FRAMED MODULE



Module		LINION 90 F	LINION 95 F	LINION 100 F
Electrical characteristics at 1	000 W/m²; 25°	C; AM1.5		
Rated power P _{max}		90.0 W	95.0 W	100 W
Tolerance (P _{max})		+5/-0 W	+5/-0 W	+5/-0 W
Module efficiency		10.9%	11.5%	12.1%
Rated voltage ¹⁾ U _{mpp}		56.2 V	57.2 V	58.2 V
Rated current ¹⁾ I _{mpp}		1.64 A	1.67 A	1.70 A
Open circuit voltage ¹⁾ U _{oc}		72.2 V	73.1 V	74.0 V
Short circuit current ¹⁾ I _{sc}		1.80 A	1.82 A	1.83 A
Maximum system voltage	IEC 61730	1000 V	1000 V	1000 V
	UL 1703	600 V	600 V	600 V
Reverse current rating		3 A	3 A	3 A
Max. no. of modules connected in series per string +10% tol., 1000 V, -10 °C [IEC] (600 V, 14 °F [UL])		11 (UL: 6)	11 (UL: 6)	11 (UL: 6)
Maximum no. of modules in parallel ²⁾		Individual strings connected to a blocking diode in (+) and 3 A fuse in (-).		
Electrical characteristics at 8	00 W/m²; NOC1	T; AM1.5		
Power ^{1]} P _{max}		65.2 W	67.8 W	70.5 W
Voltage ¹⁾ U _{mpp}		49.6 V	50.8 V	51.9 V
Current ¹⁾ I _{mpp}		1.31 A	1.34 A	1.36 A
Open circuit voltage ¹⁾ U _{oc}		64.7 V	65.9 V	67.1 V
Short circuit current ¹⁾ I _{sc}		1.44 A	1.45 A	1.47 A
Electrical characteristics at 200 W/m²; 25 °C; AM1.5				
Maximum absolute reduction of efficiency		0.8%	0.8%	0.8%
Thermal behavior				
Working temperature (NOCT)		49 °C (120 °F)	49 °C (120 °F)	49 °C (120 °F)
Power temperature coefficient T _c (P _{max})		-0.45 %/K	-0.43 %/K	-0.41 %/K
Voltage temperature coefficient T _c (U _{oc})		-0.35%/K	-0.33 %/K	-0.31 %/K
Current temperature coefficient T _C (I _{sc})		+0.01%/K	+0.01%/K	+0.01 %/K
Operating conditions				
Temperature range		-40 °C to +85 °C (-40 °F to 185 °F)		
Maximum mechanical IEC 61730		2400 Pa; 245 kg/m²		
load ³⁾	UL 1703	1600 Pa; 33 lbs/ft²		
Maximum torsion		1.2°		
IP code (to IEC 60529)		IP65		
Protection class (to IEC 61140)		II		
Application class (to IEC 61730)		А		
Fire rating (to IEC 61730)		С		

- 1) Tolerance of the electrical parameters ± 10%
- 21 Limited: See explanation in the Electrical Configuration section in the installation instructions for Soltecture PV modules.
- 3) See Soltecture GmbH's independent manufacturer warranty

for Linion PV modules (last revised October 2011).

The modules are not suitable for mobile or maritime applications. Please note that if the Linion PV modules are stored in dark spaces for long periods, they must then be exposed to sufficient solar radiation to attain their rated output. Please refer to our user information at www.soltecture.com/download-centre. As we continually optimize our solar modules, related data pertinent to these **changes will be cited in the technical data sheet.** All information applies exclusively to modules produced during the most recent product revision. The modules are certified for use in the following countries: EU countries, Switzerland, Norway, Turkey, Liechtenstein, Israel, Lebanon, Croatia, Bosnia and Herzegovina, Serbia. (09/2010)

For technical questions, please contact us at: service@soltecture.de

Dimensions				
Height / Width / Thickness	1258 / 658 / 30 mm (49.5 / 25.9 / 1.18 in)			
Thickness with junction box	30 mm (1.18 in)			
Weight	14.6 kg (32.2 lbs)			
Additional data				
Maximum string fuse	3 A (e.g. Socomec 60PV0003)			
Included bypass diode	1 x Diotec BY550-1000			
Connection cable	2 x 1000 mm (39.4 in) / 4 mm ² (AWG 11)			
Plug connector	Y-SOL 4			
Cell type	CIGSe thin-film			
Front glass	3 mm (0.12 in) tempered safety glass			
Rear glass	3 mm (0.12 in) float glass			
Encapsulation	EVA			
Frame type	Anodised aluminum			

Certificates and warranties

TÜV certificates: IEC 61646, IEC 61730 Manufactured in the EU CE-marking

Periodic Inspection

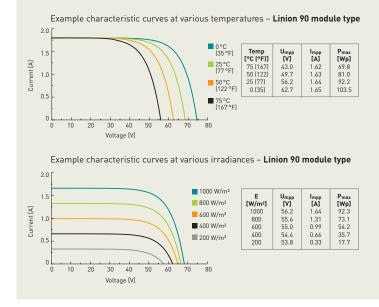
 Qualified, IEC EN 61646 · Safety tested, IEC 61730

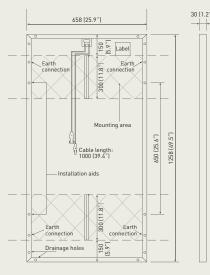



Further information at www.tuv.com ID: 000033202 and www.soltecture.com/download-centre

Independent product warranty Independent output warranty

10 years (for Linion F modules)3) 25 years (for Linion F modules)³⁾







Soltecture GmbH

Groß-Berliner Damm 149

D-12487 Berlin

Tel.: +49 (0)30 46 77 77 - 0 Fax: +49 (0)30 46 77 77 - 400 info@soltecture.de www.soltecture.com Your Soltecture Partner: