

BIFACIAL MODULE MODELS Bi60-362,-368,-375BSTC

Prism's glass-on-glass modules make brilliant use of the sun by generating up to 35% more energy per Watt than traditional modules.



High Module Efficiency

Bifacial module efficiencies of up to 22.5% are achieved through the use of advanced bifacial N-type silicon cell technology, with LID resistance built in. Prism's cells offer near equal front and back efficiencies up to +22.5% helping customers capitalize on their solar investment.



Superior Low Light Performance

Prism's modules offer exceptional performance in low light conditions due to the additional back energy.



Bifacial Technology

Both front and back surfaces of the module are capable of generating electricity. The back surface generates additional power. Mounting considerations that maximize a site's available albedo light can yield up to 35% gain in energy generation per installed Watt.



Seamless Integration

Prism's frameless modules with our streamlined j-box offer a solution to many possible applications including: Awnings, Canopies, Carports, Commercial Rooftops, Dividers, Facades, Fencing & Siding.



Quality and Reliability

Highest fire rating possible, achieving A ratings in burning brand and spread of flames. IEC/UL certified to bifacial (BSTC*) standards with an additional 300W/m² Irradiance.



Prism Solar guarantees the front and back side power production for all its bifacial modules⁴

Bifacial Module Model Bi60-362/368/375BSTC

Electrical Data Bi60-362BSTC, Bi60-368BSTC and Bi60-375BSTC

Projected specifications for Front STC¹, Rear STC¹, Bifacial STC (BSTC*)

ELECTRICAL PARAMETEI	₹	Front STC ¹	Rear STC ¹	BSTC*
Rated Power	Pmax (W)	285/290/295	256/261/266	362/368/375
Rated Voltage	Vmp (V)	32.4	32.4	32.4
Rated Current	Imp (A)	8.79/8.95/9.10	7.91/8.05/8.19	11.2/11.4/11.6
Open Circuit Voltage	Voc (V)	40.2	40.2	40.2
Short Circuit Current	Isc (A)	9.31/9.48/9.64	8.38/8.53/8.67	11.8/12.0/12.2
Module Efficiency	(%)	17.1/17.4/17.7	15.4/15.6/15.9	21.7/22.1/22.5
Max System Voltage	UL/IEC	1000V		
Series Fuse Rating/Limiting	Reverse Current	20A		
Power Tolerance		-1.5%/+3%	-3%/+3%	-3%/+3%
Electrical Parameter Tolerance Power Temperature Coefficient Voltage Temperature Coefficient (Voc)		-6%/+6%	-6%/+6%	-6%/+6%
		−0.4139 %/°C		
		−0.2923 %/°C		
Current Temperature Co	efficient (Isc)	+0.0413 %/°C		
NOCT (C°)		47°C +/- 2°C		

Mechanical Data

Glass, Front & Back	2 x 3.2mm Tempered	
Frame Type	Frameless	
Bypass Diodes	3	
Junction Box	Slim Profile - Does not shadow bifacial cells	
Cable (Type/Gauge/Length)	PV Wire/12 AWG/900mm	
Connectors	Tyco PV4	
Exterior Glass Dimensions	1695mm X 984mm X 7.2mm ² (66.73in X 38.74in X 0.28in) ²	
Weight	28.9kg (63.75 lbs.)	

Operating Conditions

Temperature	–40°C to 85°C (–40°F to 185°F)
Max Mechanical Load ³	4-point mount (80mm): 2400 Pa (snow/wind load)
	4-point and 6-point mount (120mm):
	5400 Pa (snow load)/2400 Pa (wind load)

Certifications & Warranty

Certifications and Listings (Pending)		UL1703, IEC61215/61730, CEC, CE, CAN-CSA,	
	Fire Rating (Pending)	Type=13; Burning Brand =A; Spread of Flames =A	
	Limited Warranty (Workmanship/Power)	10 Years/30 Years Output (Front and Back)4	

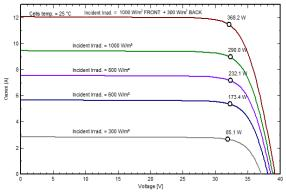
- 1 Measured at Standard Testing Conditions (STC): cell temp 25°C, AM1.5, 1000W/m².
- 2 Length and width dimensions are +/- 5mm.
- 3 To achieve this max weight loading, the support and racking system must meet the mechanical weight loading specified.
- 4 Please see the Prism Solar Warranty for Bifacial Modules for complete details.
- * Bifacial STC (BSTC) = cell temp 25°C, AM1.5, 1000W/m² (FRONT) + 300W/m² (BACK).

IMPORTANT: Prism modules are rated at STC conditions and Bifacial STC conditions (BSTC*). BSTC* ratings account for additional power produced from the back of the module. Under certain mounting conditions, Prism modules can produce more power than their STC rating. This additional power should be accounted by using the BSTC* rating when sizing and selecting system components.

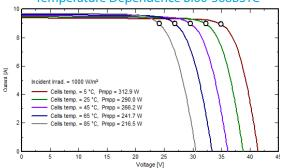
CAUTION: Read the Installation Manual and Design Guide carefully before using this product. All specifications are subject to change without notice.

All rights reserved. Rev 1.1

Irradiance Dependence Bi60-368BSTC

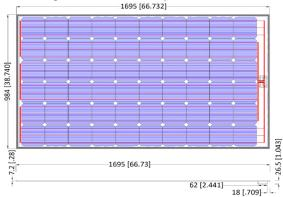


Temperature Dependence Bi60-368BSTC



Dimensions, mm (in)

Length & width dimensions and j-box location are \pm -5mm.



TO MAXIMIZE POWER

- a) Avoid shading the back side of the module by the support rack.
- b) Mount modules over highly reflective surfaces, such as a white roof or crushed white stone.
- c) Elevate modules above the mounting surface as much as possible.
- d) Refer to the Design Guide.



TECHNOLOGIES 180 South Street, Highland, NY 12528

855-807-7476 (855-80-PRISM)

www.prismsolar.com