STP275 - 20/Wfl STP270 - 20/Wfl STP265 - 20/Wfl



275 Watt polycrystalline solar module

Features



Light-weight Only 13.5 Kgs with thinner frame, which is suitable for those load-bearing roof top



High PID resistant

Advanced cell technology and qualified materials lead to high resistance to PID





Positive tolerance Positive tolerance of up to 5 W delivers higher output reliablity



Extended wind and snow load tests Module certified to withstand extreme wind (3200 Pascal) and snow

(3200 Pascal) and sn loads (4000 Pascal) *

Certifications and standards: IEC 61215, IEC 61730, conformity to CE

0 0 2%

Suntech current sorting process

System output maximized by reducing mismatch losses up to 2% with modules sorted & packaged by amperage



Withstanding harsh environment

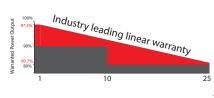
Reliable quality leads to a better sustainability even in harsh environment like desert, farm and coastline



Trust Suntech to Deliver Reliable Performance Over Time

- World-class manufacturer of crystalline silicon photovoltaic modules
- Unrivaled manufacturing capacity and world-class technology
 Rigorous quality control meeting the highest international standards:
- ISO 9001: 2008, ISO 14001: 2004 and ISO17025: 2005 • Regular independently checked production process from international
- Regular independently checked production process from international accredited institute/company
- Tested for harsh environments (salt mist, ammonia corrosion and sand blowing testing: IEC 61701, IEC 62716, DIN EN 60068-2-68)***
- Long-term reliability tests
- 2 x 100% EL inspection ensuring defect-free modules

Industry-leading Warranty based on nominal power



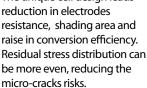
- 97.5% in the first year, thereafter, for years two (2) through twenty-five (25), 0.7% maximum decrease from MODULE's nominal power output per year, ending with the 80.7% in the 25th year after the defined
- WARRANTY STARTING DATE.**** • 12-year product warranty
- 25-year linear performance
- warranty



The Suntech IP68 rated junction box ensures an outstanding waterproof level, supports installations in all orientations and reduces stress on the cables. High reliable performance, low resistance connectors ensure maximum output for the highest energy production.

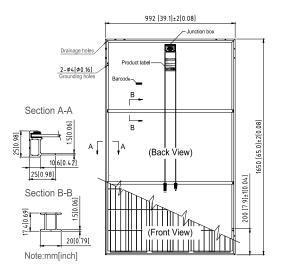
* Please refer to Suntech Standard Module Installation Manual for details. **WEEE only for EU market. *** Please refer to Suntech Product Near-coast Installation Manual for details. **** Please refer to Suntech Product Warranty for details.

Special 5 busbar design The unique cell design leads reduction in electrodes

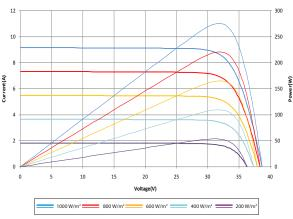


IP68 Rated Junction Box

STP275- 20/Wfl STP270 - 20/Wfl STP265 - 20/Wfl



Current-Voltage & Power-Voltage Curve (275-20)



Dealer information

Electrical Characteristics

STC	STP275-20/ Wfl	STP270-20/ Wfl	STP265-20/ Wfl
Maximum Power at STC (Pmax)	275 W	270 W	265 W
Optimum Operating Voltage (Vmp)	31.2 V	31.1 V	31.0 V
Optimum Operating Current (Imp)	8.82 A	8.69 A	8.56 A
Open Circuit Voltage (Voc)	38.1 V	37.9 V	37.8 V
Short Circuit Current (Isc)	9.27 A	9.15 A	9.02 A
Module Efficiency	16.8%	16.5%	16.2%
Operating Module Temperature	-40 ℃ to +85 ℃		
Maximum System Voltage	1000 V DC (IEC)		
Maximum Series Fuse Rating	20 A		
Power Tolerance	0/+5 W		

STC: Irradiance 1000 W/m², module temperature 25 °C, AM=1.5; Best in Class AAA solar simulator (IEC 60904-9) used, power measurement uncertainty is within +/- 3%

NOCT	STP275-20/ Wfl	STP270-20/ Wfl	STP265-20/ Wfl
Maximum Power at NOCT (Pmax)	202.6 W	198 W	194 W
Optimum Operating Voltage (Vmp)	28.7 V	28.4 V	28.3V
Optimum Operating Current (Imp)	7.06 A	6.97 A	6.86 A
Open Circuit Voltage (Voc)	35.0 V	34.9 V	34.8 V
Short Circuit Current (lsc)	7.52 A	7.42 A	7.32 A

NOCT: Irradiance 800 W/m², ambient temperature 20 °C, AM=1.5, wind speed 1 m/s; Best in Class AAA solar simulator (IEC 60904-9) used, power measurement uncertainty is within +/- 3%

Temperature Characteristics

Nominal Operating Cell Temperature (NOCT)	45±2°C
Temperature Coefficient of Pmax	-0.41 %/°C
Temperature Coefficient of Voc	-0.33 %/°C
Temperature Coefficient of Isc	0.067 %/°C

Mechanical Characteristics

Solar Cell	Polycrystalline silicon 6 inches	
No. of Cells	60 (6 × 10)	
Dimensions	1650 × 992 × 25mm (64.96 × 39.06 × 0.98 inches)	
Weight	13.5 kgs (29.8 lbs.)	
Front Glass	2 mm (0.08 inches) tempered glass	
Frame	Anodized aluminium alloy	
Junction Box	IP68 rated (3 bypass diodes)	
Output Cables	TUV (2Pfg1169:2007)	
	4.0 mm ² (0.006 inches ²), symmetrical lengths (-) 1000mm (39.4 inches) and (+) 1000 mm (39.4 inches)	
Connectors	MC4 compatible	

Packing Configuration

Container	20' GP	40′ HC
Pieces per pallet	41	41
Pallets per container	6	28
Pieces per container	246	1148

Information on how to install and operate this product is available in the installation instruction. All values indicated in this data sheet are subject to change without prior announcement. The specifications may vary slightly. All specifications are in accordance with standard EN 50380. Color differences of the modules relative to the figures as well as discolorations of/in the modules which do not impair their proper functioning are possible and do not constitute a deviation from the specification.

