



Solar Innova uses the latest materials to manufacture photovoltaic modules. Our modules are ideal for any application that uses the photoelectric effect as a clean energy source because of its minimal chemical pollution and no noise pollution. Thanks to its design, can be integrated easily into any installation.

The front of the module contains a tempered solar glass with high transmissivity, low reflectivity and low iron content.

These PV modules use high-efficiency polycrystalline silicon cells (the cells are made of several crystals of high purity silicon) to transform the energy of sunlight into electric energy. Each cell is electrically rated to optimize the behavior of the module.

The cell circuit is laminated using EVA (Ethylene-Vinyl Acetate) as a encapsulant in combination with a tempered glass on its front and a plastic polymer (Tedlar) on the back which provides complete protection and seals against environmental agents and electrical insulation.

The junction boxes with IP67, are made from high temperature resistant plastics and containing terminals, connection terminals and protection diodes (by-pass). These modules are supplied with symmetric lengths of cable, with a diameter of copper section of 4 mm and an extremely

low contact resistance, all designed to achieve the minimum voltage drop losses.

Our modules comply with all safety requirements not only flexibility but also double insulation and high resistance to UV rays, all are suitable for use in outdoor applications. The design of these modules makes their integration in both industrial and residential buildings (one of the most emerging sectors in the photovoltaic market), and other infrastructure, simple and aesthetic.

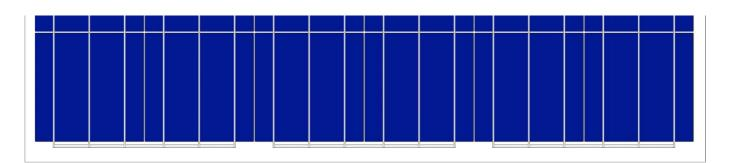
WARRANTIES

Our manufacturing plants have been prepared in accordance with the ISO 9001:2008, ISO 14001:2004 and OHSAS 18001:2007.

We have quality control divided into three elements:

- \checkmark Regular inspections allow us to guarantee the quality of the raw material.
- \checkmark Quality control in the process of our manufacturing procedures.
- \checkmark Quality control of finished products, we conduct through inspections and tests of reliability and performance.

Our PV modules are certified by internationally recognized laboratories and are proof of our strict adherence to international safety standards, long term performance and overall quality of products.







ELECTRICAL CHARACTERISTICS (STC)					
Maximum power (Pmpp)	Wp	125	130	135	
Tolerance	Wp		0 ~ + 5		
Voltage at maximum power (Vmpp)	Volts	24.2	24.4	24.63	
Current at maximum power (Impp)	Amperes	4.96	5.33	5.48	
Open circuit voltage (Voc)	Volts	29.7	30	30.30	
Short circuit current (Isc)	Amperes	5.40	5.75	5.92	
Maximum system Voltage (Vsyst)	Volts	600 (UL) / 1000 (IEC)			
Diodes (By-pass)	Quantity	3			
Maximum series fuse	Amperes	10			
Efficiency (ηm)	%	14.4	15	15.6	
Form Factor	%	≥ 73			

 STC:
 Irradiance: 1.000 W/m²
 Module temperature: 25° C
 Air quality: 1,5

ELECTRICAL CHARACTERISTICS (NOCT)				
Maximum power (Pmpp)	Wp	92	96	100
Voltage at maximum power (Vmpp)	Volts	21.87	22.22	22.43
Current at maximum power (Impp)	Amperes	4.03	4.33	4.45
Open circuit voltage (Voc)	Volts	27.15	27.42	27.69
Short circuit current (Isc)	Amperes	4.38	4.66	4.80
Short circuit current (Isc)	Amperes	4.38	4.66	4.80

NOCT: Irradiance: 800 W/m ² Air temperature: 20° C	Air quality: 1,5	الله Wind speed: 1 m/s
--	------------------	------------------------

MECHANICAL CHARACTERISTICS					
Size	Height	1,066 mm	41.97 inches		
	Width	802 mm	31.57 inches		
	Thickness	35 mm	1.38 inches		
Weight	Net	10.8 kg	23.81 lbs		
Front	Material	High transmission tem	High transmission tempered glass		
	Thickness	4 ± 0.2 mm	0.16 inches		
Cells	Туре	Polycrystalline			
	Quantity	6 x 8 units			
	Size	125 x 125 mm	5 inches		
Serial connection	Quantity	48 units			
Parallel connection	Quantity	1 unit			
Encapsulation	Material	EVA			
	Thickness	0.50 ± 0.03 mm	0.020 ± 0.0012 inches		
Back-Sheet	Material	TPT			
	Thickness	0.32 ± 0.03 mm	0.013 ± 0.0012 inches		
Junction box	Material	PVC			
	Protection	IP67	IP67		
	Isolation	Versus humidity and in	nclement weather		
Cables	Туре	Polarized and symmet	netric in length		
	Length	900 mm	35.4 inches		
	Thickness	4 mm ²	0.006 inches ²		
	Features	Low contact resistance	2		
	realures	Minimal losses for volt	age drop		
Connectors	Material	PVC			
	Туре	MC4			
	Protection	IP67			

THERMAL CHARACTERISTICS			
Temperature coefficient of short circuit current a (Icc)	%/º C	+ 0.0825	
Temperature coefficient of open circuit voltage β (Voc)	%/º C	- 0.4049	
Temperature coefficient of maximum power y (Pmpp)	%/º C	- 0.4336	
Temperature coefficient of current at maximum power (Impp)	%/º C	+ 0.10	
Temperature coefficient of voltage at maximum power (Vmpp)	%/º C	- 0.38	
NOCT (Nominal Operating Cell Temperature)	° C	+ 47 ± 2	





TOLERANCES				
Working temperature	° C	٩F	- 40 ~ + 85	- 40 ~ + 185
Dielectric Isolation Voltage	Volt	S	3,000	
Relative humidity	%		0 ~ 100	
Wind resistance	m/s	5	60	
	kg/m ²	Pa	245	2,400
	lbs/fe	et²	491.56	
Mechanical load-bearing capacity	kg/m ²	Pa	551	5,400 (IEC)
	lbs/feet ²	Pa	75.2	3,600 (UL)
Fire resistance	Clas	e	С	

MEASUREMENTS PERFORMED IN ACCORDANCE WITH STANDARD TEST METHODS EN 60904-3 AND ASTM E1036, CORRECTED TO STANDARD TEST CONDITIONS (STC)				
Air quality/Spectral distribution AM 1.5 ASTM G173-03e1 (2,008)				
Luminous intensity/Radiation W/m ² 1,000				
Cell temperature ° C 25				

MEASUREMENTS PERFORMED IN SOLAR SIMULATOR			
Class AAA (according to IEC 60904-4)			
Power measurement uncertainty is within ± 3 %			

STRUCTURAL CHARACTERISTICS			
Cells	High efficiency cells with anti-reflective layer of Silicon Nitride.		
Electric conductors	Flat Copper (Cu) bath in a Tin (Sn) and Silver (Ag) alloy, which improves weldability.		
Welding	Of cells and drivers in sections for stress relief.		
Laminate	Composed of ultra-clear tempered glass on the front, thermostable, EVA encapsulant embedding cells and electrical insulation on the rear formed by a tedlar and polyester compound.		
Junction box	Hoses and quick connectors with anti-error. Include bypass diodes, interchangeables thanks to the wiring system has no welds, all electrical contacts are made by pressure, thus avoiding the possibility of cold welding.		

CHARACTERISTICS OF WORK

- The power of solar cells vary in the output of the production process. The different power specifications of these modules reflect this dispersion.

- Cells during the early months of light exposure, may experience a degradation photonics could decrease the value of the maximum power of the module up to 3 %.

- The cells, in normal, operating conditions, reach a temperature above the standard measurement conditions of the laboratory. The NOCT is a quantitative measure of the increase. NOCT measurement is performed under the following conditions: radiation of 0.8 kW/m^2 , temperature 20° C and wind speed of 1 m/s.

- The electrical data reflects typical values of the modules and laminates as measured at the output terminals at the end of the manufacturing process.

WARRANTIES			
Manufacturing defects	Years	12	
Performance	Minimal Rated Power	90 % at 10 years,	
Periormance	%/Years	80 % at 25 years.	

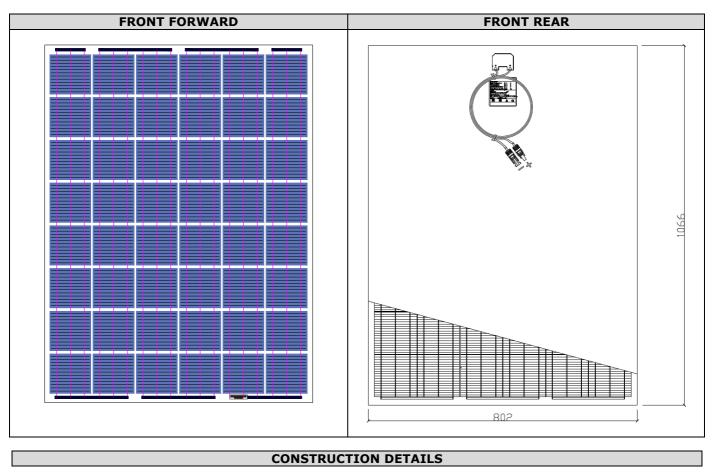
CERTIFICATES			
ISO	CE		
IEC	M CS	UL 1703	

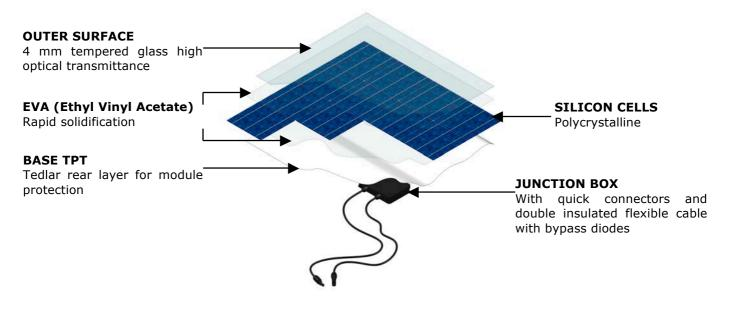


SOLAR INNOVA GREEN TECHNOLOGY, S.L. N.I.F.: ESB-54.627.278 Paseo de los Molinos, 12, Bajo 03660 - NOVELDA (Alicante) SPAIN Tel./Fax: +34 965075767 E-mail: info@solarinnova.net Website: www.solarinnova.net



PHOTOVOLTAIC SOLAR ENERGY POLYCRYSTALLINE MODULES - SI-ESF-M-BIPV-SM-P125-48





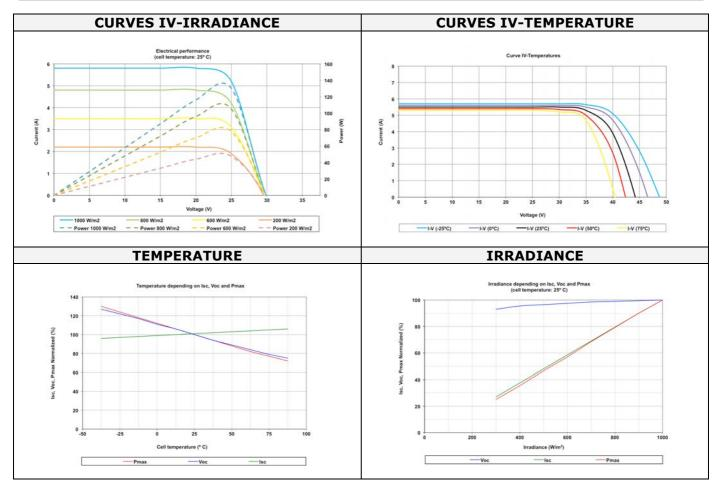


SOLAR INNOVA GREEN TECHNOLOGY, S.L. N.I.F.: ESB-54.627.278 Paseo de los Molinos, 12, Bajo 03660 - NOVELDA (Alicante) SPAIN Tel./Fax: +34 965075767 E-mail: info@solarinnova.net Website: www.solarinnova.net



PHOTOVOLTAIC SOLAR ENERGY POLYCRYSTALLINE MODULES - SI-ESF-M-BIPV-SM-P125-48

PERFORMANCE







PACKAGING AND TRANSPORT



Box	Size	1,250 x 1,140 x 700 mm
	Danala	27 pcs/pallet (20' GP)
	Panels	27 pcs/pallet (40' GP)
	Weight pallet (Empty)	270 kg



Container 20' GP	Size	5.898 x 2.352 x 2.393 m 20' x 8' x 8'6"
	Panels	486 pcs
	Pallets	18 pcs
	Weight (Net)	10.8 kg x 27 pcs + 270 kg = 561.6 kg
	Weight (Gross)	561.6 kg x 18 pallets = 10,108.8 kg



Container 40' GP	Size	12.025 x 2.352 x 2.393 m 40' x 8' x 8'6"
	Panels	1,080 pcs
	Pallets	40 pcs
	Weight (Net)	10.8 kg x 27 pcs + 270 kg = 561.6 kg
	Weight (Gross)	561.6 kg x 40 pallets = 22,464 kg