



Solar Innova uses the latest materials to manufacture photovoltaic modules. Our modules are ideal for any application that uses the photoelectric effect as a clean energy source because of its minimal chemical pollution and no noise pollution. Thanks to its design, can be integrated easily into any installation.

The front of the module contains a tempered solar glass with high transmissivity, low reflectivity and low iron content.

These PV modules use high-efficiency monocrystalline silicon cells (the cells are made of a single crystal of high purity silicon) to transform the energy of sunlight into electric energy. Each cell is electrically rated to optimize the behavior of the module.

The cell circuit is laminated using EVA (Ethylene-Vinyl Acetate) as an encapsulant in combination with a tempered glass on its front and a tempered glass with low iron content on the backside.

The junction boxes with IP67, are made from high temperature resistant plastics and containing terminals, connection terminals and protection diodes (by-pass). These modules are supplied with symmetric lengths of cable, with a diameter of copper section of 4 mm and an extremely low contact

resistance, all designed to achieve the minimum voltage drop losses.

Our modules comply with all safety requirements not only flexibility but also double insulation and high resistance to UV rays, all are suitable for use in outdoor applications. The design of these modules makes their integration in both industrial and residential buildings (one of the most emerging sectors in the photovoltaic market), and other infrastructure, simple and aesthetic.

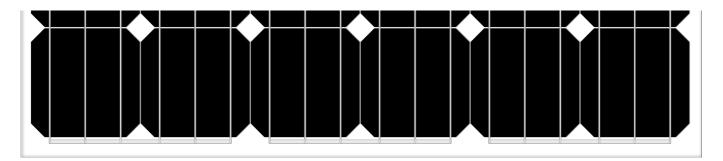
WARRANTIES

Our manufacturing plants have been prepared in accordance with the ISO 9001:2008, ISO 14001:2004 and OHSAS 18001:2007.

We have quality control divided into three elements:

- \checkmark Regular inspections allow us to guarantee the quality of the raw material.
- \checkmark Quality control in the process of our manufacturing procedures.
- ✓ Quality control of finished products, we conduct through inspections and tests of reliability and performance.

Our PV modules are certified by internationally recognized laboratories and are proof of our strict adherence to international safety standards, long term performance and overall quality of products.







ELECTRICAL CHARACTERISTICS (STC)							
Maximum power (Pmpp)	Wp	195	200	205	210	215	220
Tolerance	Wp			0 ~	+ 5		
Voltage at maximum power (Vmpp)	Volts	36.68	36.84	37.14	37.45	37.72	38
Current at maximum power (Impp)	Amperes	5.32	5.43	5.52	5.61	5.70	5.79
Open circuit voltage (Voc)	Volts	45.29	45.12	45.37	45.61	45.82	46.11
Short circuit current (Isc)	Amperes	5.62	5.77	5.86	5.95	6.04	6.13
Maximum system Voltage (Vsyst)	Volts	600 (UL) / 1,500 (IEC)					
Diodes (By-pass)	Quantity	3					
Maximum series fuse	Amperes	10					
Efficiency (ηm)	%	15.27	15.67	16.06	16.45	16.84	17.23
Form Factor % ≥		73					
STC: Irradiance: 1.000 W/m ²	dule temperature: 25º C		Air quality: 1,	5			

ELECTRICAL CHARACTERISTICS (NOCT)						
Wp	144	147	151	155	158	162
Volts	33.8	34.1	34.5	34.9	35.2	35.5
Amperes	4.27	4.31	4.38	4.45	4.49	4.70
Volts	40.8	41.0	41.1	41.2	41.3	42.1
Amperes	4.61	4.70	4.79	4.88	4.97	4.97
	Wp Volts Amperes Volts	Wp 144 Volts 33.8 Amperes 4.27 Volts 40.8	Wp 144 147 Volts 33.8 34.1 Amperes 4.27 4.31 Volts 40.8 41.0	Wp 144 147 151 Volts 33.8 34.1 34.5 Amperes 4.27 4.31 4.38 Volts 40.8 41.0 41.1	Wp 144 147 151 155 Volts 33.8 34.1 34.5 34.9 Amperes 4.27 4.31 4.38 4.45 Volts 40.8 41.0 41.1 41.2	Wp 144 147 151 155 158 Volts 33.8 34.1 34.5 34.9 35.2 Amperes 4.27 4.31 4.38 4.45 4.49 Volts 40.8 41.0 41.1 41.2 41.3

NOCT: Irradiance: 800 W/m ²	Air temperature: 20° C	Air quality: 1,5	Wind speed: 1 m/s
--	------------------------	------------------	-------------------

	MECHANICAL CH	HARACTERISTICS		
Size	Height	1,574 mm	61.97 inches	
	Width	802 mm	31.57 inches	
	Thickness	25 mm	0.98 inches	
Weight	Net	17.5 kg	38.58 lbs	
Front	Material	High transmissivity to	ughened glass	
	Thickness	2.5 ± 0.2 mm	0.09 inches	
Cells	Туре	Monocrystalline		
	Quantity	6 x 12 units		
	Size	125 x 125 mm	5 inches	
Serial connection	Quantity	72 units		
Parallel connection	Quantity	1 unit		
Encapsulation	Material	EVA		
	Thickness	0.50 ± 0.03 mm	0.020 ± 0.0012 inches	
Rear	Material	Tempered glass		
	Thickness	2.5 ± 0.2 mm	0.098 ± 0.008 inches	
Junction box	Material	PVC		
	Protection	IP67		
	Isolation	Versus humidity and i	nclement weather	
Cables	Туре	Polarized and symmet	rric in length	
	Length	900 mm	35.4 inches	
	Section	4 mm ²	0.006 inches ²	
	Features	Low contact resistance	e	
	Features	Minimal losses for volt	tage drop	
Connectors	Material	PVC		
	Туре	MC4		
	Protection	IP67		

THERMAL CHARACTERISTICS				
Temperature coefficient of short circuit current a (Icc)	%/º C	+ 0.0814		
Temperature coefficient of open circuit voltage β (Voc)	%/º C	- 0.3910		
Temperature coefficient of maximum power y (Pmpp)	%/º C	- 0.5141		
Temperature coefficient of current at maximum power (Impp)	%/º C	+ 0.10		
Temperature coefficient of voltage at maximum power (Vmpp)	%/º C	- 0.38		
NOCT (Nominal Operating Cell Temperature)	° C	+ 47 ± 2		





TOLERANCES						
Working temperature	° C	٩F	- 40 ~ + 85	- 40 ~ + 185		
Dielectric Isolation Voltage	Volts		s 3.000		3.000	
Relative humidity	% 0 ~ 100					
Wind resistance	m/s 60					
	kg/m ²	Pa	245	2.400		
	lbs/feet ² 491,56					
Mechanical load-bearing capacity	kg/m ²	Pa	551	5.400 (IEC)		
	lbs/feet ²	Pa	75,2	3.600 (UL)		
Fire resistance	Clas	e	С			

MEASUREMENTS PERFORMED IN ACCORDANCE WITH STANDARD TEST METHODS EN 60904-3 AND ASTM E1036, CORRECTED TO STANDARD TEST CONDITIONS (STC)				
Air quality/Spectral distribution	AM	1.5 ASTM G173-03e1 (2,008)		
Luminous intensity/Radiation	W/m ²	1,000		
Cell temperature	° C	25		

MEASUREMENTS PERFORMED IN SOLAR SIMULATOR				
Class AAA (according to IEC 60904-4)				
Power measurement uncertainty is within ± 3 %				

STRUCTURAL CHARACTERISTICS				
Cells	High efficiency cells with anti-reflective layer of Silicon Nitride.			
Electric conductors	Flat Copper (Cu) bath in a Tin (Sn) and Silver (Ag) alloy, which improves weldability.			
Welding	Of cells and drivers in sections for stress relief.			
Laminate	Composed of ultra-clear tempered glass on the front, thermostable, EVA encapsulant embedding cells and electrical insulation on the rear formed by a tempered glass.			
Junction box	Hoses and quick connectors with anti-error. Include bypass diodes, interchangeables thanks to the wiring system has no welds, all electrical contacts are made by pressure, thus avoiding the possibility of cold welding.			

CHARACTERISTICS OF WORK

- The power of solar cells vary in the output of the production process. The different power specifications of these modules reflect this dispersion.

- Cells during the early months of light exposure, may experience a degradation photonics could decrease the value of the maximum power of the module up to 3 %.

- The cells, in normal, operating conditions, reach a temperature above the standard measurement conditions of the laboratory. The NOCT is a quantitative measure of the increase. NOCT measurement is performed under the following conditions: radiation of 0.8 kW/m^2 , temperature 20° C and wind speed of 1 m/s.

- The electrical data reflects typical values of the modules and laminates as measured at the output terminals at the end of the manufacturing process.

WARRANTIES				
Manufacturing defects	Years	12		
Performance	Minimal Rated Power	90 % at 10 years,		
	%/Years	80 % at 25 years.		

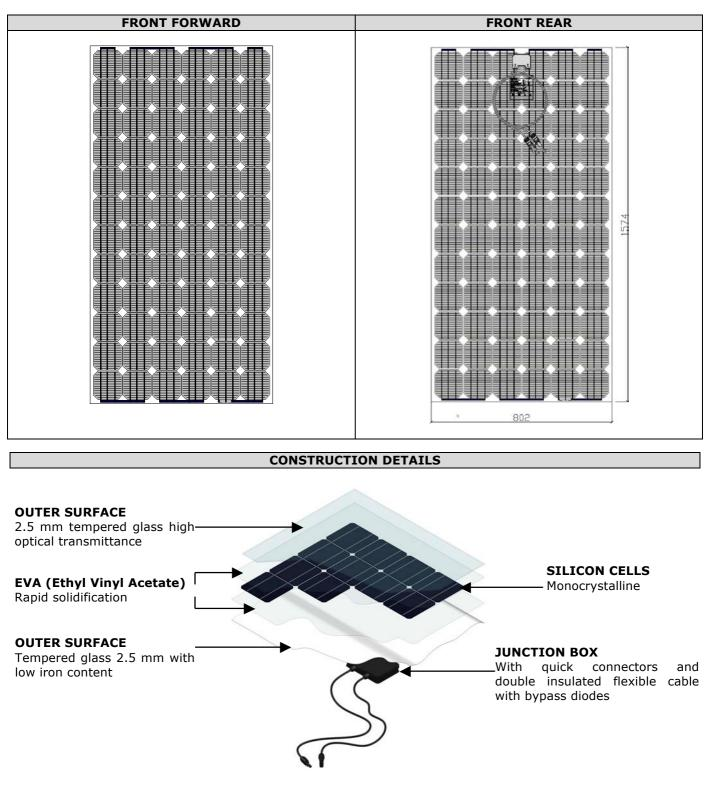
CERTIFICATES				
ISO	CE	E		
IEC	(MCS)	UL 1703		



SOLAR INNOVA GREEN TECHNOLOGY, S.L. N.I.F.: ESB-54.627.278 Paseo de los Molinos, 12, Bajo 03660 - NOVELDA (Alicante) SPAIN Tel./Fax: +34 965075767 E-mail: info@solarinnova.net Website: www.solarinnova.net



PHOTOVOLTAIC SOLAR ENERGY MONOCRYSTALLINE MODULES - SI-ESF-M-BIPV-GG-M125-72



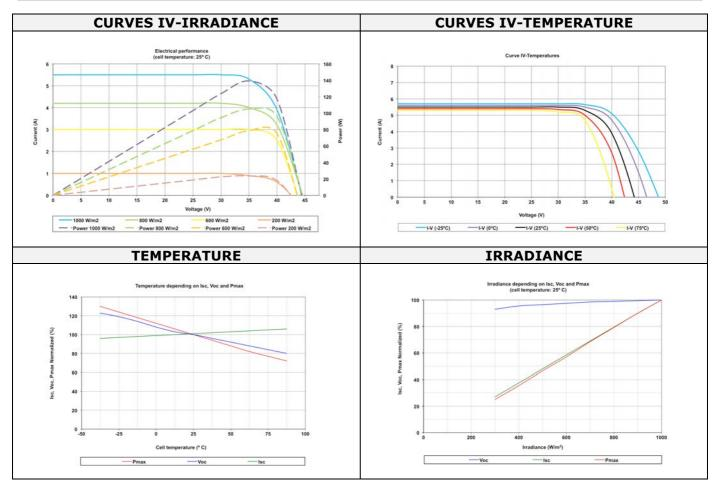


SOLAR INNOVA GREEN TECHNOLOGY, S.L. N.I.F.: ESB-54.627.278 Paseo de los Molinos, 12, Bajo 03660 - NOVELDA (Alicante) SPAIN Tel./Fax: +34 965075767 E-mail: info@solarinnova.net Website: www.solarinnova.net



PHOTOVOLTAIC SOLAR ENERGY MONOCRYSTALLINE MODULES - SI-ESF-M-BIPV-GG-M125-72

PERFORMANCE







PACKAGING AND TRANSPORT



Вох	Size	1,625 x 1,100 x 2,119 mm (20' GP) 1,625 x 1,100 x 2,119 mm (40' GP)
	Panels	54 pcs/pallet (20' GP) 40 pcs/pallet (20' GP) 54 pcs/pallet (40' GP)
	Weight pallet (Empty)	236 kg



Container 20' GP	Size	5.898 x 2.352 x 2.393 m 20' x 8' x 8'6"
(each big pallet add 40 pieces	Panels	364 pcs
solar modules by 20 boxes)	Pallets	7 pcs
	Weight (Net)	15.5 kg x 54 pcs + 236 kg = 1,073 kg
		15.5 kg x 40 pcs + 122 kg = 742 kg
	Weight (Gross)	1,073 kg x 7 pallets + 742 kg = 8,253 kg



Container 40' GP	Size	12.025 x 2.352 x 2.393 m 40' x 8' x 8'6"
(each big pallet add 4 pieces	Panels	756 pcs
solar modules by 2 boxes)	Pallets	14 pcs
	Weight (Net)	15.5 kg x 54 pcs + 236 kg = 1,073 kg
	Weight (Gross)	1,073 kg x 14 pallets = 15,022 kg