STP275 - 20/Wfk+ STP270 - 20/Wfk+ STP265 - 20/Wfk+



275 Watt DOUBLE GLASS SOLAR MODULE



Features



High module conversion efficiency

Module efficiency up to 16.6% achieved through advanced cell technology and manufacturing capabilities



High PID resistant

Advanced cell technology and qualified materials lead to high resistance to PID





Suntech current sorting process

System output maximized by reducing mismatch losses up to 2% with modules sorted & packaged by amperage



Extended wind and snow load tests

Module certified to wind (3800 Pascal) and snow loads (5400 Pascal) *



Withstanding harsh environment

Reliable quality leads to a better sustainability even in harsh environment like desert, farm and coastline

Certifications and standards: IEC 61215, IEC 61730, conformity to CE















Trust Suntech to Deliver Reliable Performance Over Time

- · World-class manufacturer of crystalline silicon photovoltaic modules
- Unrivaled manufacturing capacity and world-class technology
- Rigorous quality control meeting the highest international standards: ISO 9001: 2008, ISO 14001: 2004 and ISO17025: 2005
- Regular independently checked production process from international accredited institute/company
- Tested for harsh environments (ammonia corrosion and sand blowing testing: IEC 62716, DIN EN 60068-2-68)***
- · Long-term reliability tests
- 2 x 100% EL inspection ensuring defect-free modules

Special distributed junction box design, reduce line losses.





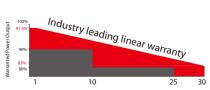


Left

Middle

Right

Industry-leading Warranty based on nominal power



- 97.5% in the first year, thereafter, for years two (2) through thirty (30), 0.5% maximum decrease from MODULE's nominal power output per year, ending with the 83% in the 30th year after the defined WARRANTY STARTING DATE.****
- 12-year product warranty
- 30-year linear performance warranty



* Please refer to Suntech Double Glass Module Installation Manual for details. **WEEE only for EU market. **** Please refer to Suntech Product Near-coast Installation Manual for details. **** Please refer to Suntech Product Warranty for details.



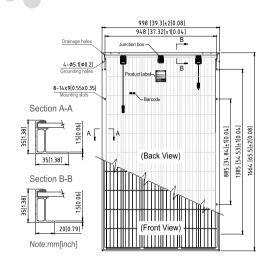
IP68 Rated Junction Box

The Suntech IP68 rated junction box ensures an outstanding waterproof level, supports installations in all orientations and reduces stress on the cables. High reliable performance, low resistance connectors ensure maximum output for the highest energy production.

STP275 - 20/Wfk+ STP270 - 20/Wfk+ STP265 - 20/Wfk+

:...





Electrical Characteristics

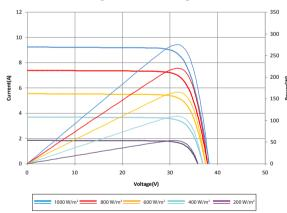
| STC | STP275-20/ Wfk+ | STP270-20/ Wfk+ | STP265-20/ Wfk+ |
|---------------------------------|--------------------|--------------------|--------------------|
| Maximum Power at STC (Pmax) | 275 W | 270 W | 265 W |
| Optimum Operating Voltage (Vmp) | 31.5 V | 31.4 V | 31.3 V |
| Optimum Operating Current (Imp) | 8.74 A | 8.60 A | 8.48 A |
| Open Circuit Voltage (Voc) | 38.2 V | 38.1 V | 38.0 V |
| Short Circuit Current (Isc) | 9.25 A | 9.17 A | 9.05 A |
| Module Efficiency | 16.6% | 16.3% | 16.0% |
| Operating Module Temperature | -40 °C to +85 °C | | |
| Maximum System Voltage | 1000 V DC (IEC) | | |
| Maximum Series Fuse Rating | 20 A | | |
| Power Tolerance | 0/+5 W | | |

STC: Irradiance 1000 W/m², module temperature 25 °C, AM=1.5; Best in Class AAA solar simulator (IEC 60904-9) used, power measurement uncertainty is within \pm 1-3% and \pm 2.

| NOCT | STP275-20/ Wfk+ | STP270-20/ Wfk+ | STP265-20/ Wfk+ |
|---------------------------------|--------------------|--------------------|--------------------|
| Maximum Power at NOCT (Pmax) | 202.8 W | 198.7 W | 195.3 W |
| Optimum Operating Voltage (Vmp) | 28.7 V | 28.5 V | 28.4V |
| Optimum Operating Current (Imp) | 7.05 A | 6.96 A | 6.87 A |
| Open Circuit Voltage (Voc) | 35.1 V | 35.0 V | 34.9 V |
| Short Circuit Current (Isc) | 7.50A | 7.43 A | 7.34 A |


NOCT: Irradiance 800 W/m², ambient temperature 20 °C, AM=1.5, wind speed 1 m/s; Best in Class AAA solar simulator (IEC 60904-9) used, power measurement uncertainty is within +/- 3% of the control of t

Current-Voltage & Power-Voltage Curve (275)



Temperature Characteristics

| Nominal Operating Cell Temperature (NOCT) | 45±2°C |
|---|------------|
| Temperature Coefficient of Pmax | -0.41 %/°C |
| Temperature Coefficient of Voc | -0.33 %/°C |
| Temperature Coefficient of Isc | 0.067 %/°C |



Mechanical Characteristics

| Solar Cell | Polycrystalline silicon 6 inches |
|------------------|--|
| No. of Cells | 60 (6 × 10) |
| Dimensions | 1664 × 998 × 35mm |
| Weight | 21.7 kgs (47.8 lbs.) |
| Front/Back Glass | 2.0 mm (0.079 inches) heat strengthened glass |
| Junction Box | IP68 rated |
| Output Cables | 4.0 mm ² (0.006 inches ²), unsymmetrical lengths (-) 350mm (13.78 inches) , (+) 160 mm (6.3 inches) |
| Connectors | MC4 Compatible |

Packing Configuration

| Container | 40′ HC |
|-----------------------|--------|
| Pieces per pallet | 30 |
| Pallets per container | 26 |
| Pieces per container | 780 |

Information on how to install and operate this product is available in the installation instruction. All values indicated in this data sheet are subject to change without prior announcement. The specifications may vary slightly. All specifications are in accordance with standard EN 50380. Color differences of the modules relative to the figures as well as discolorations of/in the modules which do not impair their proper functioning are possible and do not constitute a deviation from the specification.