



# **BiKu MODULE**

NEW GENERATION BIFACIAL MODULE FRONT POWER RANGE: 370W ~ 385W UP TO 30% MORE POWER FROM THE BACK SIDE CS3U-370|375|380|385MB-FG

# **MORE POWER**



Up to 30% more power from the back side



Low NMOT:  $41 \pm 3$  °C Low temperature coefficient (Pmax): -0.37 % / °C



Better shading tolerance

# **MORE RELIABLE**



Lower internal current, lower hot spot temperature



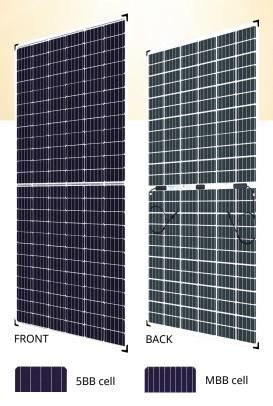
Minimizes micro-cracks and snail trails



Heavy snow load up to 5400 Pa, wind load up to 2400 Pa \*



Fire Class A and Type 3 / Type 13



\* Both 5BB and MBB modules will be supplied.



power output warranty



product warranty on materials and workmanship

# **MANAGEMENT SYSTEM CERTIFICATES\***

ISO 9001:2015 / Quality management system
ISO 14001:2015 / Standards for environmental management system
OHSAS 18001:2007 / International standards for occupational health & safety

# PRODUCT CERTIFICATES\*

IEC 61215 / IEC 61730: VDE / CE / MCS / CEC AU UL 1703: CSA IEC 61701 ED2: VDE / IEC 62716: VDE / IEC 60068-2-68: SGS Take-e-way















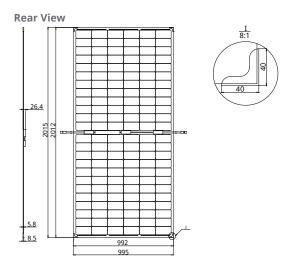
\* As there are different certification requirements in different markets, please contact your local Canadian Solar sales representative for the specific certificates applicable to the products in the region in which the products are to be used.

**CANADIAN SOLAR INC.** is committed to providing high quality solar products, solar system solutions and services to customers around the world. No. 1 module supplier for quality and performance/price ratio in IHS Module Customer Insight Survey. As a leading PV project developer and manufacturer of solar modules with over 33 GW deployed around the world since 2001.

### CANADIAN SOLAR INC.

<sup>\*</sup> For detailed information, please refer to Installation Manual.

### **ENGINEERING DRAWING (mm)**



# **ELECTRICAL DATA | STC\***

		Nominal Max. Power (Pmax)	- 1	Opt. Operating Current (Imp)			Module Efficiency
CS3U-370MB-FG		370 W	39.6 V	9.35 A	47.4 V	9.85 A	18.54%
Bifacial Gain**	5%	389 W	39.6 V	9.82 A	47.4 V	10.34 A	19.49%
	10%	407 W	39.6 V	10.29 A	47.4 V	10.84 A	20.39%
	20%	444 W	39.6 V	11.22 A	47.4 V	11.82 A	22.25%
	30%	481 W	39.6 V	12.16 A	47.4 V	12.81 A	24.10%
CS3U-375MB-FG		375 W	39.8 V	9.43 A	47.6 V	9.93 A	18.79%
Bifacial Gain**	5%	394 W	39.8 V	9.9 A	47.6 V	10.43 A	19.74%
	10%	413 W	39.8 V	10.37 A	47.6 V	10.92 A	20.69%
	20%	450 W	39.8 V	11.32 A	47.6 V	11.92 A	22.55%
	30%	488 W	39.8 V	12.26 A	47.6 V	12.91 A	24.45%
CS3U-380MB-FG		380 W	40 V	9.5 A	47.8 V	10.01 A	19.04%
Bifacial Gain**	5%	399 W	40 V	9.98 A	47.8 V	10.51 A	19.99%
	10%	418 W	40 V	10.45 A	47.8 V	11.01 A	20.94%
	20%	456 W	40 V	11.4 A	47.8 V	12.01 A	22.85%
	30%	494 W	40 V	12.35 A	47.8 V	13.01 A	24.75%
CS3U-385M	B-FG	385 W	40.2 V	9.58 A	48 V	10.09 A	19.29%
Bifacial Gain**	5%	404 W	40.2 V	10.06 A	48 V	10.59 A	20.24%
	10%	424 W	40.2 V	10.54 A	48 V	11.1 A	21.24%
	20%	462 W	40.2 V	11.5 A	48 V	12.11 A	23.15%
	30%	501 W	40.2 V	12.45 A	48 V	13.12 A	25.10%

<sup>\*</sup> Under Standard Test Conditions (STC) of irradiance of 1000 W/m², spectrum AM 1.5 and cell

# **ELECTRICAL DATA**

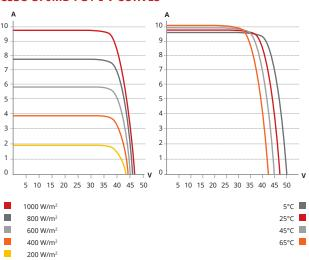
Operating Temperature	-40°C ~ +85°C
Max. System Voltage	1500 V (IEC) or 1000 V (IEC/UL)
Module Fire Performance	TYPE 3 / Type 13 (UL 1703)
Module Fire Performance	or CLASS A (IEC61730)
Max. Series Fuse Rating	20 A
Application Classification	Class A
Power Tolerance	0 ~ + 5 W
Power Bifaciality*	70 %

<sup>\*</sup> Power Bifaciality =  $Pmax_{rear}$  /  $Pmax_{front}$ , both  $Pmax_{rear}$  and  $Pmax_{front}$  are tested under STC, Bifaciality Tolerance:  $\pm$  5 %

\* The specifications and key features contained in this datasheet may deviate slightly from our actual products due to the on-going innovation and product enhancement. Canadian Solar Inc. reserves the right to make necessary adjustment to the information described herein at any time without further notice.

Please be kindly advised that PV modules should be handled and installed by qualified people who have professional skills and please carefully read the safety and installation instructions before using our PV modules.

### CS3U-370MB-FG / I-V CURVES



### **ELECTRICAL DATA | NMOT\***

	Nominal	Opt.	Opt.	Open	Short
	Max. Pow-	Operating	Operating	Circuit	Circuit
	er (Pmax)	MOITSON	Current	Voltage	Current
		(Vmp)	(Imp)	(Voc)	(Isc)
CS3U-370MB-FG	276 W	36.7 V	7.51 A	44.6 V	7.94 A
CS3U-375MB-FG	280 W	36.9 V	7.58 A	44.8 V	8.01 A
CS3U-380MB-FG	284 W	37.1 V	7.64 A	45.0 V	8.07 A
CS3U-385MB-FG	287 W	37.3 V	7.70 A	45.1 V	8.14 A

<sup>\*</sup> Under Nominal Module Operating Temperature (NMOT), irradiance of 800 W/m²-spectrum AM 1.5, ambient temperature 20°C, wind speed 1 m/s.

#### **MECHANICAL DATA**

Specification	Data		
Cell Type	Mono-crystalline		
Cell Arrangement	144 [2 x (12 x 6) ]		
Dimensions	2012 × 992 × 5.8 mm (79.2 × 39.1 × 0.23 in)		
	without J-Box and corner protector		
(Incl. corner	2015 × 995 × 8.5 mm (79.3 × 39.2 × 0.33 in)		
protector)	without J-Box		
Weight	29.3 kg (64.6 lbs)		
Front / Back Glass	2.5 mm heat strengthened glass		
Frame	Frameless		
J-Box	IP68, 3 diodes		
Cable	4.0 mm <sup>2</sup> (IEC), 12 AWG (UL)		
Cable Length (Including Connector)	Portrait: 400 mm (15.7 in) (+) / 280 mm (11.0 in) (-); landscape: 1400 mm (55.1 in); leap-frog connection: 1670 mm (65.7 in)*		
Connector	T4 series		
Per Pallet	30 pieces		
Per Container (40' HQ)	660 pieces or 480 pieces (only for US and Canada)		

<sup>\*</sup> For detailed information, please contact your local Canadian Solar sales and technical

# **TEMPERATURE CHARACTERISTICS**

Specification	Data
Temperature Coefficient (Pmax)	-0.37 % / °C
Temperature Coefficient (Voc)	-0.29 % / °C
Temperature Coefficient (Isc)	0.05 % / °C
Nominal Module Operating Temperature	41 ± 3°C

# PARTNER SECTION

temperature of 25°C.

\*\* Bifacial Gain: The additional gain from the back side compared to the power of the front side at the standard test condition. It depends on mounting (structure, height, tilt angle etc.) and albedo of the ground.