ABB string inverters UNO-7.6/8.6-TL-OUTD 7.6kW to 8.6kW



UNO 7.6 and 8.6 is a feature-rich transformerless inverter that is powerful and flexible enough to operate like two inverters. This means fewer inverters are needed to accomodate residential installations.

Reducing cost of installation.

Available in 7.6kW or 8.6kW, the ABB UNO 7.6 and 8.6 inverters are well suited for North American residential rooftop installations and provide the system flexibility, levels of performance and reliability that designers need. The wide input-voltage range makes the inverter suitable for installations utilizing a reduced string size.

ABB is the only manufacturer who can offer a fully-loaded, large residential system using one inverter.

ABB's high-speed and precise Multiple Power Point Tracker (MPPT) algorithm enables real-time power tracking and improved energy harvesting.

The dual MPPT input enables more orientations of PV strings to be connected at the same time, and unbalanced strings on each MPPT channel; thereby, maximizing the energy harvesting and flexibility.

These inverters are extremely lightweight and simple to wall mount, while still featuring an integrated DC disconnect with combiner, lowering overall installation cost.

Highlights:

- Dual independent MPPT channel compatible with a 40A residential panel sized breaker
- Outdoor NEMA 4X rated enclosure for unrestricted use under any environmental conditions
- Wide input range for increased stringing flexibility
- Minimizes installation space with side-by-side installation
- 96.5 percent CEC efficiency



Additional highlights:

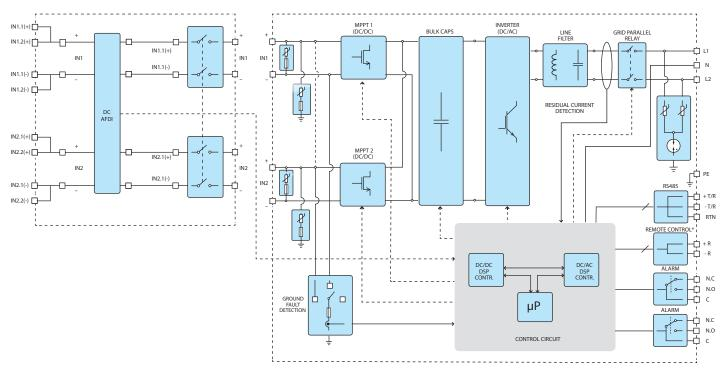
- Single-phase and split-phase output
- Offers an extra quiet, transformerless inverter architecture
- Fully integrated DC disconnect and wiring box saves installation time and cost
- Flexible data monitoring options to view inverter performance where and how you need it
- Comes with a standard 10-year warranty, available extensions to 15 and 20 years
- Available with optional Wifi Logger
 Card for wireless monitoring

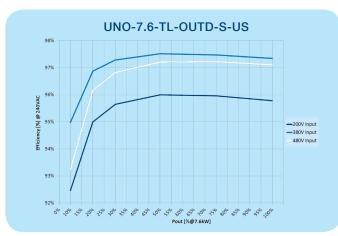


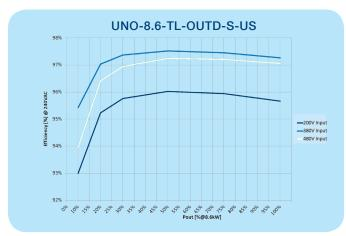
Technical data and types

Type code	UNO	-7.6-TL-OUTD-8	S-US-A	UNO-8.6-TL-0	OUTD-S-US-A	
Nominal output power		7600W		860	OW	
Maximum output power	8300W			9400W		
Rated grid AC voltage	208V	240V	277V	240V	277V	
nput side	. 200.			: 2.01		
Number of independent MPPT channels			2			
Maximum usable power for each channel		•••••	5400W	•····	•	
Absolute maximum voltage (Vmax)		•	600V	•		
Start-up voltage (Vstart)		• • • • • • • • • • • • • • • • • • • •	200V (adj. 120-350			
Full power MPPT voltage range		165-480V	200 v (auj. 120 000	185-	180V	
Operating MPPT voltage range			0.7xVstart-580 (≥ 90	1	+00 V	
Maximum current (Idcmax) for both MPPT in parallel			48A	JV)		
Maximum usable current per channel		•••••	24A	•	•	
Maximum short circuit current limit per channel		30A				
Number of wire landing terminals per channel		2 pairs				
	2 pairs Terminal block, pressure clamp, AWG12-AWG4					
Array wiring termination Output side		Terminal bloc	ck, pressure clamp,	AVVG12-AVVG4		
Grid connection type	1Ø/2W	Split-Ø/3W	1Ø/2W	Split-Ø/3W	1Ø/2W	
Grid voltage range (Vmin-Vmax)	183-228V	211-264V	244-304V	211-264V	244-304V	
Nominal grid frequency	100-2201	211-2041	60Hz	Z11-204V	244-304V	
Adjustable grid frequency range		•••••	57-63Hz	***************************************	•	
Maximum current (lacmax)	26.54	201		. 061	011	
Power factor	36.5A _{RMS}	32A _{RMS}	27.5A _{RMS}	36A _{RMS}	31A _{RMS}	
Total harmonic distortion (@ rated output power)	>0.995(adj. ±0.9, or fixed to ± 0.8 with max 7.6kVA / 8.6kVA) <2%					
	<2% Terminal block, pressure clamp AWG10-AWG4					
Grid wiring termination type Input protection devices		Terminal bloc	ck, pressure clamp	AVVG10-AVVG4		
			\/			
Reverse polarity protection	Yes					
Over-voltage protection type	Varistor, 2 for each channel Pre start-up R _{iso} and dynamic GFDI (requires floating arrays)					
PV array ground fault detection	: Pr	e start-up R _{iso} ar	nd dynamic GFDI (re	quires floating arra	ys)	
Output protection devices			17.11 / 155515.47			
Anti-islanding protection	Meets UL1741 / IEEE1547 requirements					
External AC OCPD rating	50A _{RMS} 40A _{RMS} 50A _{RMS} 40A _{RMS}					
Over-voltage protection type			Varistor, 2 (L ₁ - L ₂ / L ₁	- G)		
Efficiency			07.50			
Maximum efficiency	97.5%					
CEC efficiency			96.5%			
Operating performance						
Nighttime consumption	<0.6 W _{RMS}					
Stand-by consumption			< 8 W _{RMS}			
Communication						
User-interface	5.5" x 1.25" graphic display VSN700 Data Logger (opt.), VSN300 Wifi Logger Card (opt.)					
Remote monitoring (1xRS485 included)	VS	SN700 Data Logg	ger (opt.), VSN300 V	Vifi Logger Card (o _l	ot.)	
Environmental						
Ambient air operating temperature range	-13°F	-13°F to 140°F (-25°C to +60°C) with derating above 122°F (50°C)				
Ambient air storage temperature range	-40°F to 176°F (-40°C to +80°C)					
Relative humidity			0-100% condensir			
Acoustic noise emission level			<50 db (A) @ 1m			
Maximum operating altitude without derating	6560ft (2000m)					

Block diagram of UNO-7.6/8.6-TL-OUTD







Technical data and types

Type code	UNO-7.6-TL-OUTD-S-US-A	UNO-8.6-TL-OUTD-S-US-A			
Mechanical specifications					
Enclosure rating	NEMA 4X				
Cooling	Natural convection				
Dimensions H x W x D	18.9 x 22.8 x 8.8in (480 x 583 x 223mm) Inverter only 29.3 x 22.9 x 8.8 in (745 x 583 x 223mm) Including wiring box				
Weight	81.5lb (37kg)				
Shinning weight	103.5lb (47kg)				
Mounting eyetem	Wall bracket				
Conduit connections	Bottom: (2) plugged 1/2" openings, (2) plugged 1" openings, (2) Concentric KOs 3/4", 1" Sides: (2) Concentric KOs 3/4", 1"				
DC switch rating (per contact) (A/V)	25A / 600Vdc				
Safety					
Isolation level	Transformerless - floating array				
Safety and EMC standard	UL 1741, IEE 1547, IEE1547.1, CSA-C22.2N. 107.1-01, UL1998 UL1699B, FCC Part 1 Class B				
Safety approval	cCSAus				
Warranty					
Standard warranty	10 years				
Extended warranty	15 & 20 years				
Available models					
With DC switch and wiring box, arc fault detector and interruptor	UNO-7.6-TL-OUTD-S-US-A	UNO-8.6-TL-OUTD-S-US-A			

Support and service

ABB supports its customers with a dedicated, global service organization in more than 60 countries, with strong regional and national technical partner networks providing a complete range of life cycle services.

For more information please contact your local ABB representative or visit:

www.abb.com/solarinverters

www.abb.com

© Copyright 2015 ABB. All rights reserved. Specifications subject to change without notice.

