UrVOLT

Creating Your Reliable VOLT



SMART HYBRID PV INVERTER

Best solution for Photovoltaic and Storage

FEATURES

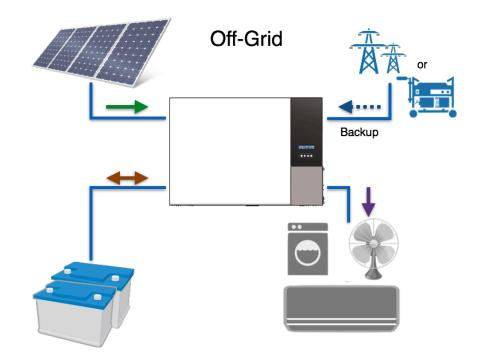
- True Power Rating
- All-in-One
- 96.5% High Efficiency
- Standalone/Grid Interactive
- 100A Charging Current (6k)
- 200% Overload
- 2 Independent MPPT (6k)

- Net-metering & Self-use
- VRLA & LiFePO₄ Batteries
- USB Firmware Update
- High Temp. & Humidity
- Rack Mount (Optional)
- Parallel & 3-phase Operations
- Cloud monitoring (Optional)



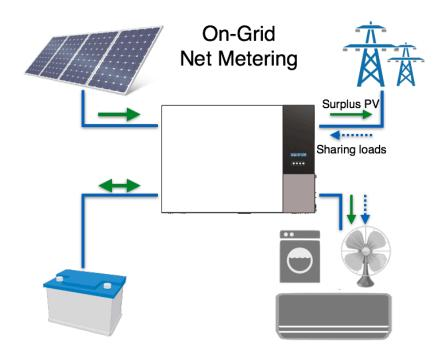


Operation Modes



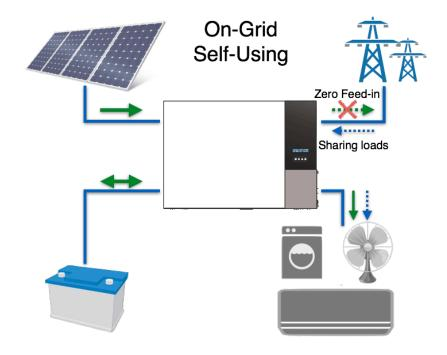
Operations

- Inverter output is separated from grid or genset
- Inverter supplies loads from PV and/or batteries
- Extra PV power is used to charge batteries
- Loads will be switched to AC input automatically while needed



Operations

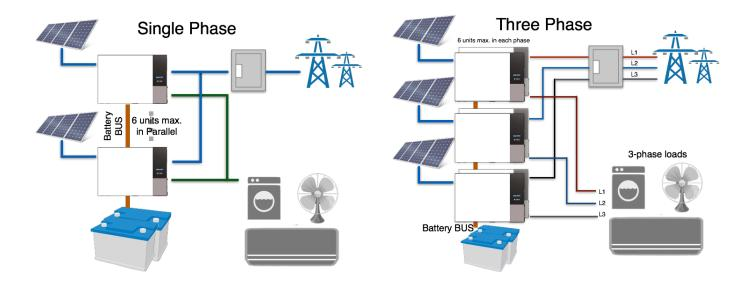
- Inverter output is physically connected to grid AC
- Inverter supplies loads from PV and/or batteries
- Extra PV power is used to charge batteries and/or feeding grid
- Loads are powered by inverter and/or grid AC



Operations

- Inverter output is physically connected to grid AC
- Inverter supplies loads from PV and/or batteries
- Extra PV power is used to charge batteries
- Zero feeding to grid
- Loads are powered by inverter and/or grid AC

Parallel and 3-phase Systems



Features

- Up to 6 units in parallel for increasing load capability
- Build up a 3-phase system by using maximum 18 units
- Share same battery bank by
- Off-grid or on-grid mode

Specifications

Model		PH-3600N-D	PH-5000N-D	PH-6000N-D
Input (PV)	Unit			
Max. PV Power	W_P	3600	5000	6000
MPPT Range ¹	V	150 ~ 500	150 ~ 450	150 ~ 450
Max. DC Voltage	V	550	500	500
Max. Current	Α	10	20	10 x 2
MPP Tracker Number		1	1	2
Input (AC)	Unit			
Nominal Voltage, Frequency	V/Hz	230, 50/60		
Maximum Current	Α	15	25	25
Battery				
Nominal Voltage	V	48	48	48
Max. Charging I from PV	Α	60	60	100
Output (AC)				
Nominal Power	W/VA	3000	5000	5000
Nominal Voltage, Frequency	V/Hz	230, 50/60		
Over-Load Cap.	%	200		
Waveform		Pure Sinusoidal		
Regulation (Linear Load)	%	± 5		
General				
Temperature Range ²	°C	-20 ~ 55		
Environment		Indoor		
Cooling		Forced Air-Cooling		
Humidity	%	0~95, non-condensing		
Battery Type		VRLA or LiFePO ₄		
Parallel & 3-phase Operation		Yes	No	Yes
Interface & Mechanical				
Display		16 x 2 Text Display		
Ccommunication Interface		RS485, USB and Generator remote control		
Dimension (W / H / D)	mm	580/408/168	580/408/168	580/408/168
Weight	kg	22	23.8	24.2
Certificate and Regulation ³				
Safety		IEC 62109-1 & IEC 62109-2		
EMC		IEC/EN 61000-3-2 IEC/EN 61000-3-11		
		IEC/EN 61000-3-3 IEC/EN 61000-3-12		
		IEC/EN 61000-6-2, IEC/EN 61000-6-4		
Grid Monitoring		VDE 0126-1-1/A1, IEEE 519 CEA (2013), IEC 61727, IEC 62116		
Note: 1 The input nower may be redu			` '	

Note: 1. The input power may be reduced for V_{PV} <265V 2. AC power may need to be reduced for T>40°C 3. Specifications are subject to change without prior notice.

UrVOLT Co., Ltd.

www.urvolt.com