FirstPower Technology Co., Ltd.

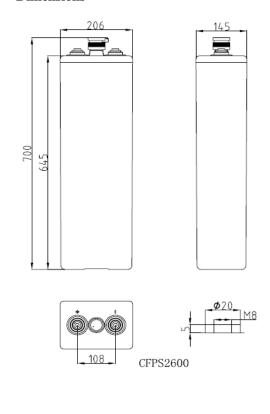
Specifications

- F									
Nomii	nal V	/oltage	2 V						
~ .	10	HR(1.80V)	600Ah						
Capacity (20°C)	31	HR(1.75V)	460 Ah						
(200)	1]	HR(1.60V)	336Ah						
Battery		Dry	31kg (68.2lbs)±5%						
Weigh		Wet	43kg (94.6lbs)±5%						
Acid Weig	ht (c	l=1.24kg/l)	Approx.12kg (26.4lbs)						
Terminal	type	/material	T10 / Copper						
		istance ed, 25°C)	Approx. 0.65 mΩ						
Self-dischar	rge	1 month	Remaining Capacity: 86%(20°C)						
	al op pera	erating ture	20°C±5°C(68°F±9°F)						
Operating	9	Discharge	-15℃~50℃(5°F~122°F)						
temperatu	re	Charge	10°C∼45°C(50°F∼113°F)						
range		Storage Constant	10°C∼30°C(50°F∼86°F)						
			Charge the battery at $0.05 C_{10}$ for 72h.						
Initial charging		Constant voltage	Charge the battery at 0.1 C ₁₀ to 2.35v/cell; then Charge the battery with 2.35v/cell until the whole charge time up to 100h.						
Mark of Fully charged		Constant current	The battery voltage and density of electrolyte remain stable over 2h at the end of charging, and strong bubbles generated within the electrolyte						
		Constant voltage	The charging current and density of electrolyte kept constant for more than 3h at the end of the charge; and the charging current is about 0.002~0.005 C10 amp.						
Supplem	enta	ry charge	Charge the battery at $0.05 C_{10}$ to fully charged.						
Equalizing charging			Charge the battery with 2.40v/cell for 48h.						
Battery	Float charging		Charge the battery with 2.23V (25°C); Equalizing charging the battery when the abnormal occurs						
operation	Charge&		Equalizing charging the battery						
		discharge Backup	after discharged and per 3months Supplementary charge the battery per 3 or 6 months.						
Maximum	char	ging current	150A(0.25C ₁₀)						
		ge current	3000A(5 sec.)						
	`	ycle life	1600@80% DOD (30°C)						
		ating life	20 years(20°C)						

CHARACTERISTICS:

- ◆ Tubular Positive Plate;
- ◆ Flooded Battery;
- ◆ Porous Rubber and Porous PVC Separator
- ◆ Transparent Container.

Dimensions



Constant Current Discharge Characteristics (A, 25°C)

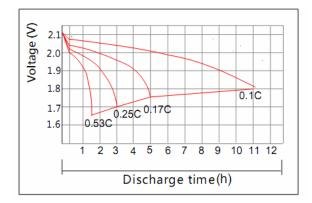
F.V/TIME	30min	60min	2h	3h	4h	5h	6h	8h	10h	20h	24h	48h	120h
1.70V	468	324	198	154	124	109	92.4	70.8	60.6	32.8	28.6		
1.75V	456	316	195	153	123	108	91.8	70.2	60.6	32.8	28.4		
1.80V	440	306	190	148	119	105	88.8	67.8	60.0	32.4	28.2	14.5	
1.85V	416	288	179	139	112	99	83.4	63.6	57.0	31.0	26.8	14.5	6.00

Constant Power Discharge Characteristics (Watt, 25°C)

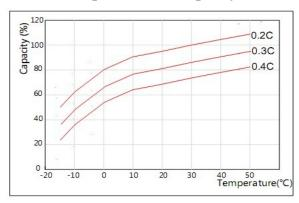
			0										
F.V/TIME	30min	60min	2h	3h	4h	5h	6h	8h	10h	20h	24h	48h	120h
1.70V	874	612	382	304	244	214	182	140	121	65.4	57.4		
1.75V	852	600	376	300	242	214	181	139	120	65.4	57.0		
1.80V	824	582	366	292	234	206	175	135	119	64.8	56.8	29.4	
1.85V	766	540	342	270	218	192	163	125	111	60.0	54.0	29.4	12.2

Note: The above characteristics data can be obtained within three charge/discharge cycles.

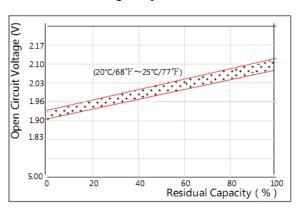
Discharge Characteristics(25°C)



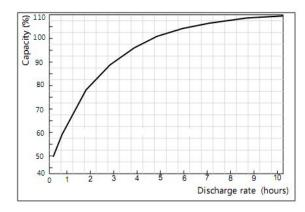
Effect of Temperature on Capacity



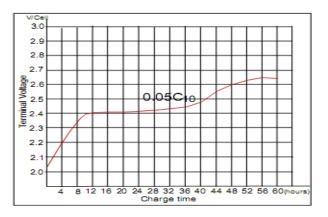
The Relationship for Open Circuit Voltage and Residual Capacity (25°C)



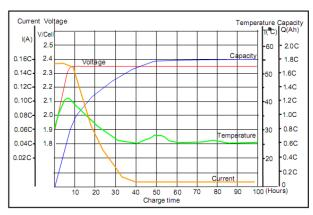
Effect of Discharge rate on Capacity



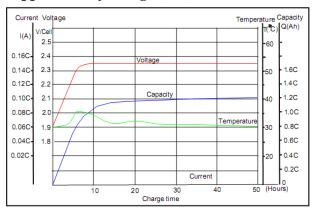
Initial Charging (CC)Characteristics(25°C)



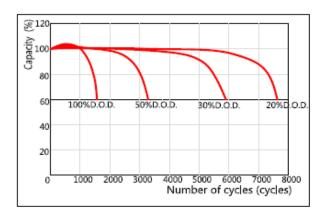
Initial Charging (CV)Characteristics



Supplementary charge (CV) Characteristics



Cycle Life on D.O.D(25℃)



www.efirstpower.com Page 2 of 2