

Utilit

Emergency Lighting

PG-12V100 FR 12V 104.0 AH @ 20-hr. 12V 100.0 AH @ 10-hr.

Rechargeable Sealed Lead Acid Battery PG - Long Life Series

TERMINALS: (mm)

DIMENSIONS: inch (mm)

Ē

⊕

PG-12V100-FR

2 Volt 104 A.H. @ 20%r rate to 10.8% 100 A.H. @ 10%r rate to 10.8%

0

Ē

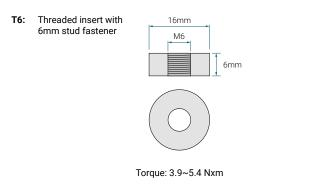
Ē

€

9U 🛱 🚳

0

Telecomms



FEATURES

• Absorbent Glass Mat (AGM) technology for superior performance

10

Sealed Long Life Rechargeable Battery

WER

PG-12V100-FR

12 Volt 104A.H. @ 201 100A.H. @ 101

SONIC

国

- Superb high-rate discharge characteristics ensures reliable performance in UPS and telecom applications
- Proven valve regulated technology that guarantees safe operation without maintenance
- Rugged impact resistant ABS case and cover, flame retardant to UL94:V-0
- Thick plate design and efficient gas recombination yield a service life of 10 - 12 years in standby mode

APPROVALS

- Approved for transport by air. D.O.T., I.A.T.A., F.A.A. and C.A.B. certified
- U.L recognized
- ISO9001:2015 Quality management systems

PERFORMANCE SPECIFICATIONS

| Nominal Voltage | 12 volts (6 cells) |
|---|---|
| Nominal Capacity 20-hr. (5.20A to 10.80 volts) 10-hr. (10.0A to 10.80 volts) 5-hr. (17.4A to 10.50 volts) 1-hr. (60.8A to 9.60 volts) | 104.0 AH 100.0 AH 87.0 AH 60.8 AH |
| Approximate Weight | 69.5 lbs. (31.5 kg) |
| Internal Resistance (approx.) | 4.9 milliohms |
| Max Short-Duration Discharge Current (10 Sec.) | 600 amperes |
| Shelf Life (% of nominal capacity at 68°F (20°C) 1 Month 3 Month 6 Month | 97% 91% 83% |
| Operating Temperature Range Charge Discharge | 5°F (-15°C) to 122°F (50°C) -4°F (-20°C) to 140°F (60°C) |
| Case | Flame Retardant ABS Plastic UL94:V-0 |
| Power Sonic Chargers | PSC-1220000-PC |

CORPORATE HEADOUARTERS (USA AND INTERNATIONAL EXCLUDING EMEA)

POWER SONIC

Power-Sonic Corporation 7550 Panasonic Way, San Diego, California 92154 T: +1 (619) 661 2020 F: +1 (619) 661 3650

- E: customer-service@power-sonic.com
- **POWER-SONIC EUROPE LIMITED** (EMEA – EUROPE, MIDDLE EAST AND AFRICA)

12.05 (306)

Tolerances are +/- 0.04 in. (+/- 1mm) and +/- 0.08 in.

dimensions. All data subject to change without notice.

н

(+/- 2mm) for height

W: 6.61 (168) H: 8.27 (210) HT: 8.51 (216)

1:

W

HT

- 3 Buckingham Square, Hurricane Way, Wickford, Essex SS11 8YQ T: +44 (0)1268 560686
- F: +44 (0)1268 560902
- E: salesEMEA@power-sonic.com

To ensure safe and efficient operation always refer to the latest edition of our Technical Manual, as published on our website. © 2018. Power-Sonic Corporation. All rights reserved. All trademarks are the property of their respective owners. All data subject to change without notice. E&0.E

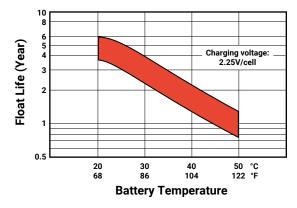
power-sonic.com



PG-12V100 FR 12V 104.0 AH @ 20-br. 12V 100.0 AH @ 10-br.

Rechargeable Sealed Lead Acid Battery PS – General Purpose Series

CYCLE LIFE IN RELATION TO DEPTH OF DISCHARGE



CHARGING

Cycle Applications: Apply constant voltage charge at 2.35v/c - 2.45v/c (14.1 – 14.7v for 12v Monobloc) at 20°C. Initial charging current should be set at less than 0.25C Amps. Switch to float charge to avoid overcharging.

"Float" or "Stand-By" Service: Apply constant voltage charge of 2.25v/c - 2.30v/c (13.5 to 13.8 volts for 12v Monobloc at 20°C. When held at this voltage, the battery will seek its own current level and maintain itself in a fully charged condition.

Temperature Compensation: Charging Voltage for both Cyclic and Standby applications should be regulated in relation to ambient temperature. As temperature rises charging voltage should be reduced to prevent overcharge and increased as temperature falls to avoid undercharge.

For further charging information including temperature compensation factors, see Power Sonic Technical Manual/ Power Sonic Charger specifications.

APPLICATIONS

A whole range of CYCLIC applications including but not limited to:

- Fire and Security
- Telecommunications

CORPORATE HEADQUARTERS (USA AND INTERNATIONAL EXCLUDING EMEA)

 Power-Sonic Corporation

 7550 Panasonic Way, San Diego,

 California 92154

 T: +1 (619) 661 2020

 F: +1 (619) 661 3650

 E: customer-service@power-sonic.com

- Emergency
 - WindUPS

Utility

Solar

Lighting

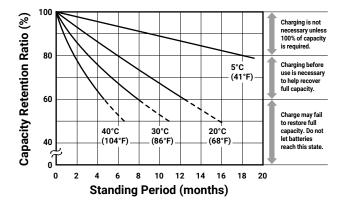
POWER-SONIC EUROPE LIMITED (EMEA – EUROPE, MIDDLE EAST AND AFRICA)

3 Buckingham Square, Hurricane Way, Wickford, Essex SS11 8YQ T: +44 (0)1268 560686

- **F:** +44 (0)1268 560902
- E: salesEMEA@power-sonic.com

To ensure safe and efficient operation always refer to the latest edition of our Technical Manual, as published on our website. © 2018. Power-Sonic Corporation. All rights reserved. All trademarks are the property of their respective owners. All data subject to change without notice. E&0.E

GENERAL RELATION OF CAPACITY VS. STORAGE TIME



CHARGERS

Power Sonic offers a wide range of chargers suitable for batteries with a variety of capacities.

Please refer to our website for more information on our switch mode and transformer type chargers.

Please contact our technical department for advice if you have difficulty in locating a suitable charger.

FURTHER INFORMATION

Please refer to our website **www.power-sonic.com** for a complete range of useful downloads, such as product catalogs, material safety data sheets (MSDS), ISO certification, etc.



power-sonic.com