Gstar

BISTAR

GSP6L60M(H) 120-cell

350 - 370W

9BB Half-cut Mono Perc Full Black

SYSTEM & PRODUCT CERTIFICATES

- IEC 61215 / IEC 61730 / UL 61730
- ISO 9001: 2015 Quality Management System
- ISO 14001: 2015 Environment Management System
- ISO 45001: 2018 Occupational Health and Safety Management Systems







PERFORMANCE WARRANTY

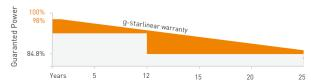








Standard Performance Warranty







9BB Half-cut Cell Technology

New circuit design, lower internal current, lower Rs loss Ga dopped wafer, attenuation < 2% (1st year) $/ \le 0.55\%$ (Linear)



Significantly Lower the Risk of Hot Spot

Special circuit design with much lower hot spot temperature



Excellent Anti-PID Performance

2 times of industry standard Anti-PID test



Wider Application

No water-permeability and high wear-resistance, can be widely used in high-humid, windy and dusty area



IP68 Junction Box

High waterproof level

ELECTRICAL CHARACTERISTICS

Testing Condition	STC	NMOT								
Maximum Power (Pmax/W)	350	261	355	264	360	267	365	271	370	275
Operating Voltage (Vmpp/V)	33.7	31.1	34.0	31.4	34.3	31.6	34.6	31.9	34.9	32.1
Operating Current (Impp/A)	10.40	8.37	10.45	8.43	10.50	8.46	10.56	8.50	10.61	8.55
Open-Circuit Voltage (Voc/V)	40.3	37.5	40.5	37.7	40.7	37.9	40.9	38.0	41.1	38.2
Short-Circuit Current (Isc/A)	11.04	8.91	11.10	8.96	11.15	9.00	11.20	9.04	11.26	9.09
Module Efficiency (%)	19.	20	19	.50	19.	70	20	.00	20.	.30

STC: Irradiance 1000W/m², Spectra at AM1.5, Module Temperature 25 $^{\circ}$ C. Power output tolerance: 0~+5W, Test uncertainty for Pmax: $\pm 3\%$ NMOT: Irradiance 800W/m², Spectra at AM1.5, Ambient Temperature 20 $^{\circ}$ C, Wind speed 1m/s

MECHANICAL CHARACTERISTICS

Cell Type	Monocrystalline Silicon (9Busbar)		
No. of Cells	120pcs in series (6*20)		
Module Dimensions	1755*1038*35mm (69.09*40.87*1.38 inches)		
Weight	19.5kg (42.99lbs)		
Front Glass	3.2mm AR Coating Tempered Glass		
Frame	Anodized Aluminium Alloy		
Junction Box	IP68, 3 Bypass Diodes		
Output Cables	4mm²(IEC),12AWG(UL) 300mm in Length or Customized Length		
Connectors	T01/LJQ-3-CSY/MC4/MC4-EV02		

APPLICATION CONDITIONS

Maximun System Voltage	1000V/1500V/DC
Operating Temperature	-40°C~+85°C
Maximun Series Fuse	20A
Safety Protection Class	Class II
Mechanical Load (Front side)	5400Pa
Mechanical Load (Back side)	2400Pa

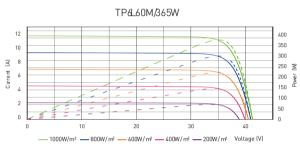
TEMPERATURE CHARACTERISTICS

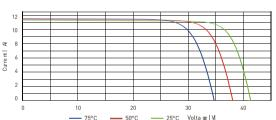
Temperature Coefficient of Pmax	-0.36%/°C
Temperature Coefficient of Voc	-0.26%/°C
Temperature Coefficient of Isc	+0.043%/°C
Nominal Module Operating Temperature(NMOT)	43±2°C

PACKING CONFIGURATION

Pieces Per Pallet	31	31(USA)
Pieces Per Container(40'HQ)	845	806

I-V CURVE





TECHNICAL DRAWINGS

