LEO Sol 335-355 W

Premium PV Pane

The durable one. For a green planet.



BIPV IN-ROOF SOLUTION

Solar building integration at the highest level. LEO Sol fits perfectly into your roof and replaces conventional roof tiles.



VERSATILE USE

Ideal panel for new buildings or usage in roof renovations.



AESTHETIC

Elegant black finish. Closes homogeneously with the roof surface. Blind modules for beautiful and uniform appearance available.



GENERATE MORE POWER

Leo Sol shows an extremely high resistance to degradation phenomena (PID & LeTID).



SAFE IN CASE OF FIRE

Certified as hard roofing by the general building inspection test certificate.



A SUSTAINABLE CHOICE

A premium product, which lasts for decades. Manufactured according to rigid environmental standards. Produced with 100 % green energy.



Right here. In Prenzlau. In our production facility. Here we manufacture under the aspects of quality & durability since 2001.

FULL SERENITY



Years linear

Power Guarantee



Years

Product Warranty

100% cost recovery of guarantee claims.

Under the terms and conditions of the respective guarantee certificate.

QUALITY UNDER HAND AND SEAL

PV CYCLE

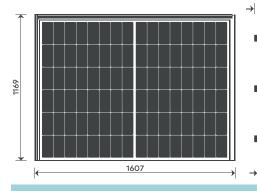
DVE

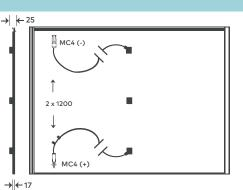
Design optimized with SmartCalc. Module



aleo solar panel LEO Sol 335-355 W Premium

DIMENSIONS [mm]







The frames of side-by-side modules interlock on the left and right sides. For more information, please refer to the installation manual.

grid dimensions: 1.137 mm x 1.589 mm
Please refer to the planning help on the website www.aleo-solar.com

BASIC MODULE DATA

Length x width x height	[mm]	1.169 x 1.607 x 17 (with junction box 25) (grid dimension 1.137 x 1.589)
Weight	[kg]	20.5
Number of cells		96
Cell size	[mm]	182 x 91
Cell material		Monocrystalline Si, PERC
Number of Busbars		10
Front sheet		3.2 mm Solar glass (TSG) with anti-reflective coating
Back sheet		Polymer sheet, black
Frame material		Al alloy, black

ELECTRICAL DATA (STC)			LEO SOL S82T335	LEO SOL S82T340	LEO SOL S82T345	LEO SOL S82T350
Rated power	P _{MPP}	[W]	335	340	345	350
Rated voltage	$V_{\rm MPP}$	[V]	27.46	27.66	27.85	28.04
Rated current	I _{MPP}	[A]	12.21	12.30	12.39	12.48
Open-circuit voltage	V_{oc}	[V]	32.76	32.88	33.00	33.12
Short-circuit current	I _{sc}	[A]	12.79	12.88	12.97	13.06
Efficiency (after installation) ³	η	[%]	18.5	18.8	19.1	19.4
Efficiency (before installation) ⁴	η	[%]	17.8	18.1	18.4	18.6

Electrical values measured under standard test conditions (STC): 1000 W/m²; 25 °C; AM 1.5

ELECTRICAL DATA (LOW I	RRADIANCE)	LEO SOL S82T335	LEO SOL S82T340	LEO SOL S82T345	LEO SOL S82T350
Power	P _{MPP} [W]	64	65	66	68

Electrical values measured under: 200 W/m²; 25 °C; AM 1.5 Measurement tolerance of $P_{\mbox{\tiny MPP}}$ under STC -3/+3 %; Accuracy of other electrical values -10/+10 % 3 Efficiency related to grid dimension /4 Efficiency related to gross module area

BASIC DATA JUNCTION BOX		
3 parts junction box acc. to IEC 62790	[mm]	left & right: 62 x 58 x 14 middle: 49 x 55 x 14
Bypass diodes		3 (one per box)
IP class		IP68
Cable	[mm]	1200 (+), 1200 (-) acc. to EN 50618
Connectors		genuine MC4 acc. to EN 62852

LOADS			
Max. module pressure load (Testload)		[Pa]	5400¹
Max. module pressure load (Designload) ²		[Pa]	3600¹
Max. module suction load (Testload)		[Pa]	2400¹
Max. module suction load (Designload) ²		[Pa]	1600¹
Max. system voltage		$[V_{DC}]$	1000
Reverse current load	I _R	[A]	25

Mechanical load acc. to IEC/EN 61215:2021

¹ Please observe the mounting conditions in the installation manual

² Testload/Safety factor 1.5 = Designload

TEMPERATURE COEFFICIENTS			
Temperature coefficient $I_{\rm sc}$	$\alpha \left(I_{sc} \right)$	[%/K]	+0.03
Temperature coefficient $V_{\rm oc}$	B (V _{oc})	[%/K]	-0.26
Temperature coefficient P_{MPP}	Y (P _{MPP})	[%/K]	-0.34

CERTIFICATIONS

ire	Resistance	(Class	

Protection Against Electric Shock

General Building Supervision Test Report against flying sparks and radiant heat (hard roofing)

IEC 61215:2021. IEC 61730:2016 including:

- IEC 62804 PID Resistance
- IEC/TS 62782:2016 Dynamic mechanical load testing

LeTID Resistance (optional)

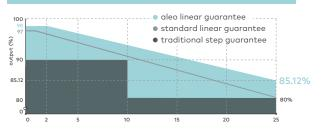
Snail trail free (AgNP Test)

System Certifications acc. to DIN EN ISO 9001:2015, 14001:2015, 50001:2018 and DIN ISO 45001:2018

GUARANTEES Product Guarantee 25 years

25 years - linear Power Guarantee

PERFORMANCE GUARANTEE



PLEASE CONTACT YOUR AUTHORISED ALEO DEALER

ALEO SOLAR GMBH

Marius-Eriksen-Straße 1 17291 PRENZLAU **GERMANY**

CONTACT

+49 3984-8328-0 info@aleo-solar.de www.aleo-solar.com

©aleo solar GmbH 05/2023

