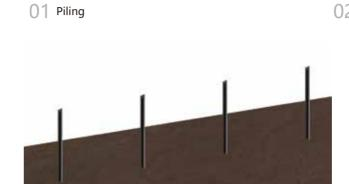


RAMMING PILE GROUND MOUNT (SLOPE AREA)






Installation Steps



Instal thepre-assembled bracket (The pre-assembled bracket is a set assembled before delivery, which can be easily unfolded and installed, and can greatly reduce the construction period on-site.)










04 Install panels



Fix the panels with mid clamps Fix the panels with end clamps

Technical Details

| | Installation | Ground (Hillside) |
|--|--------------|---|
| | Foundation | Ramming Pile |
| | Wind Load | up to 60m/s |
| | Snow Load | 1.4kn/m² |
| | Standards | AS/NZS1170, JIS C8955:2017, GB50009-2012, DIN 1055, IBC 2006 |
| | Material | Anodized Aluminum AL6005-T5, Hot Dip Gavanized Steel Q235, SUS304 |
| | Warranty | 10 Years Warranty and 25 Years Service Life |
| | | |