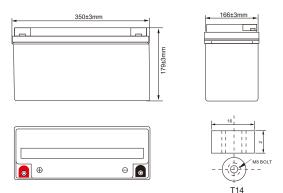


VAG65D-12(12V65Ah)

▼ Picture



▼ Dimension



▼ Datasheet

	12V			
	65Ah			
		10 Hour rate(1.8V)	65Ah	
Capac 25°C(7	-	3 Hour rate(1.8V)	48.75Ah	
23 ((// 1)		1 Hour rate(1.75V)	35.75Ah	
Internal Resistance		25°C(Full Charged Battery)	≦8.7m Ω	
Capacity at		40 °C (104 °F)	102%	
Different		25 °C(77 °F)	100%	
Tempera	atures	0 °C(32 °F)	85%	
(10 ho	our)	-15°C(5°F)	65%	
Self-disc		3 months later	91%	
(Remainir	ng Cap)	6 months later	82%	
25 °C(7	'7 °F)	12 months later	64%	
Charge	Floating Charge	Voltage:13.6V-13.8V Current, 0.15C/max		
Method 25°C(77°F)	Equalizing Charge	Voltage:14.2V-14.5V Current, 0.25C/max		

▼ Specification

Dimension	Length	350±3mm			
	Width	166±3mm			
2	Height	179±3mm			
	Total Height	179±3mm			
Termin	nal	T14			
Net We	ight	19.7kg±3%			
Gross Wo	eight	20.2kg±3%			

▼ Certification















▼ Application、Advantages、Features

Application

- Control System, Alarm System, Power System, Railway System Emergency
- Light, Lighting System, Backup Power Supply, UPS
- Telecom Equipment, Fire and Security System, Power Station
- Electric Tools, Electric Toys

Advantages

- Design Life:15years
- Safe and Reliable Seal
- ▶ High Specific Energy, Low Internal Resistance, Low Self-discharge Rate Excellent
- Charging Acceptance and High sealing Reaction Efficiency

Features

- Excellent anti-impact and anti-seismic capability due to high-strength ABS container and compact structure
- Low internal resistance, excellent anti-corrosion and charging acceptance capability due to special lead-based multi-element alloy grid
- New plate manufacturing process, getting higher active material utilization rate
- High-purity electrolyte and special additives, getting lower self-discharge rate
- Multi-layer sealing technology and special sealant ensure that the battery has no leakage of electrolyte and sulfuric acid mist, and then ensure that the battery Safe and reliable

VAG65D-12(12V65Ah)

▼ Constant current discharge parameters: A(25°C)

End voltage (V/cell)	10min	15min	30min	1h	2h	3h	4h	5h	8h	10h	20h
1.6	148.1	120	72.2	38.25	23.44	18.02	14.59	11.68	8.41	6.92	3.63
1.65	142.2	115.4	70	37.43	22.85	17.51	14.18	11.44	8.23	6.85	3.56
1.7	136.4	110.8	68.2	36.62	22.26	17.09	13.84	11.28	8.12	6.75	3.48
1.75	131.2	106.8	66.7	35.75	21.92	16.67	13.66	11.05	7.95	6.65	3.38
1.8	125.1	102.2	64.7	34.56	21.5	16.25	13.48	10.7	7.74	6.5	3.27

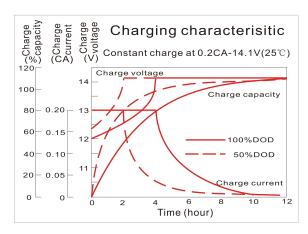
▼ Constant power discharge parameters: W/cell(25°C)

End voltage (V/cell)	10min	15min	30min	1h	2h	3h	4h	5h	8h	10h	20h
1.6	267.3	208.9	130	76.28	46.5	33.67	27.27	21.41	15.41	13.58	7.12
1.65	257	202.4	127	73.92	45.74	33.29	26.96	21.21	15.27	13.41	7.03
1.7	246.6	196.1	121.4	71.83	45.02	33.01	26.73	21	15.12	13.24	6.94
1.75	233.4	187.2	117	69.46	44.17	32.62	26.74	20.79	14.96	13.07	6.83
1.8	220	177.1	111.2	66.78	43.5	32.24	26.75	20.55	14.79	12.86	6.68

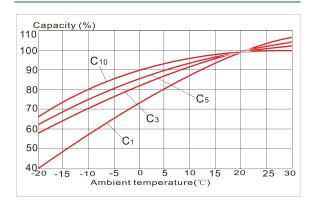
Above are cycle tests

▼ Discharge and Charge Characteristics

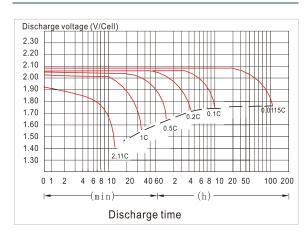
Charge Characteristics Curve



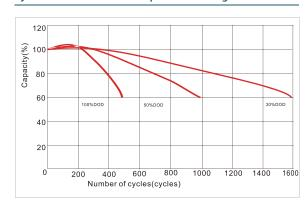
Temperature Effects on Capacity



Discharge Characteristics Curve



Cycle Life in Relation to Depth of Discharge



▼ Battery main material

Name	Positive Plate	Negative Plate	Battery Case	Battery Cover	Safety Valve	Terminal	Seperator	Electrolyte
Material	High tin Lead Alloy	Lead Alloy	ABS	ABS	Rubber	Lead/Copper	Fiberglass	Sulfuric Acid