0322.1544 High performance module

M420-HC108-w BF GG U30b

Bifacial glass-glass module / white / 420 Wp / Mono HiR half-cut / black 30 mm U-frame



n-type HiR half-cut technology



Additional yields through enhanced bifaciality factor



High performance stability and maximum efficiency



Meets highest aesthetic requirements



Very high durability due to glass-glass technology




Full traceability of all raw materials



Swiss development and warranty

Bifacial gain ¹	
Low reflecting surface	e.g. gras
Well reflecting surface	0.00 5300

Well reflecting surface	e.g. sand, bright gravel or paint
Highly reflecting surface	e.g. ice, snow



5 - 15 % 15 - 25 %



















E	ectri	cal	data	STC

Nominal power (Pmpp)	420 Wp
Nominal voltage (Umpp)	31.8 V
Nominal current (Impp)	13.21 A
Open circuit voltage (Uoc)	38.0 V
Short circuit current (Isc)	13.99 A
Cell efficiency	24.20 %
Bifaciality factor	≥ 90 %
Module efficiency	21.45 %
Power sorting	-0/+5 %

With bifacial gain 1

5 %	441 Wp
10 %	462 Wp
15%	483 Wp
20%	504 Wp
30 %	546 Wp

¹Depending on installation situation, albedo of the substrate and external factors.

STC (Standard Test Conditions): irradiance 1000 W/m², cell temperature 25 °C, AM 1.5 Measuring tolerances ±3 % (Pmpp); ±10 % (Umpp, Impp, %, Uoc, Isc)

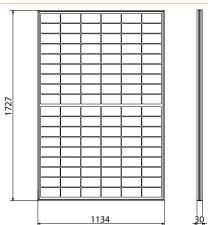
Electrical data at partial load	800 W/m ²
Nominal power (Pmpp)	311 Wp
Nominal voltage (Umpp)	30.0 V
Nominal current (Impp)	10.38 A
Open circuit voltage (Uoc)	36.0 V
Short circuit current (Isc)	11.29 A
50/ (D) 40 0/ (U	

Measuring tolerances ±5 % (Pmpp); ±10 % (Umpp, Impp)

Nominal operating cell temperature (NOCT)	42 ± 2 °C
Temperature coefficient Uoc	-0.260 %/°C
Temperature coefficient Isc	+0.046 %/°C
Temperature coefficient Pmpp	-0.320 %/°C

Operating conditions	
Temperature range	-40 +85 °C
Max. system voltage	1500 V
Max. string fuse	25 A
Max. snow loads *	Up to 5'400 N/m²
Hail resistance	ø 30 mm at 23 m/s Hail protection class 3
Application class (acc. to IEC/EN61730)	А
Fire protection	Top and back layer are made of heat-resistant glass. The component is considered to be non-combustible material as defined by the Cantonal Fire Insurances.
Protection class	II
Standards	IEC/EN 61215, 61730
Salt spray test	IEC/EN 61701 I+II
Ammonium corrosion test	IEC/EN 62716

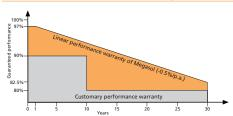
^{*} Max. possible forces acting on the module. The maximum values in mounted condition depend on the substructure as well as the installation situation. If the requirements are higher than IEC/EN 61215, a project-specific dimensioning of the mounting system is necessary.



<u>Note:</u> The instructions in the installation manual must be strictly complied with. Further information about approved utilization of products can be found in the installation manual or can be requested from the technical service.

ocirciai aata	
Laminate structure	Glass-glass
Cell technology	Megasol Mono HiR Bifacial
Cell format	M10 Half-cut 182 x 91 mm
Number of cells (matrix)	108 (6x 18)
Colour between cells	White
Frame	U-frame 30 mm Aluminium, anodized black
Front side	2.0 mm TVG High-transmission, nano-finished/antireflective surface
Encapsulation material	Special EVA (UV+/IR+) with lowest water vapour permeability
Back side	2.0 mm TVG
Junction box	Split Box, IP67
Cable cross section	4 mm²
Connectors	Original Stäubli MC4-Evo 2
Dimensions (LxWxH) ±3.0 mm	1727x1134x30 mm
Modular dimensions (LxW)	Depending on the installation situation
Weight	25 kg

Quality characteristics	PID-free (no potential induced degradation) Yield-optimized low-light performance Full traceability of all raw materials HiR cell technology with enhanced bifaciality factor: additional yields when mounted on flat roof, railing, carport, etc. (depending on mounting distance and albedo of the substrate)
Product warranty	15 years
Linear performance warranty	30 years



Relative efficiency level in relation to the minimal output (%). At least 97% of the minimum output during the first year. Afterwards, max. 0.5% degradation per annum. At least 92.5% of the minimum output after 10 years. At least 87.5% of the minimum output after 20 years. At least 82.5% of the minimum output after 30 years. All dast within the measuring tolerances. Warranties according to the respective latest Megasol Warranty Conditions which can be found on www.megasol.ch/warranty.













E-mail: info@megasol.ch +41 62 919 90 90

www.megasol.ch



