

## **PERC** BR-M580-600W

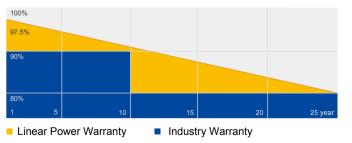
#### Introduction

This time-tested legacy module series has been proven to be one of the powerful and most reliable products offered by BR Solar and the most popular choice by PV system installers and customers around world.



## Superior Warranty

- 10-year product warranty
- 25-year linear power output



#### Comprehensive Certificates

- IEC 61215, IEC 61730
- ISO 9001: 2015 Quality management systems
- ISO 14001: 2015 Environmental management systems
- ISO 45001: 2018 Occupational health and safety management systems
- IEC TS 62941: 2016 Terrestrial photovoltaic (PV) modules – Guidelines for increased confidence in PV module design qualification and type approval



# **BR SOLAR**

WWW.CNSOlarsystem.com Specifications subject to technical changes and tests. BR Solar reserves the right of final interpretation.



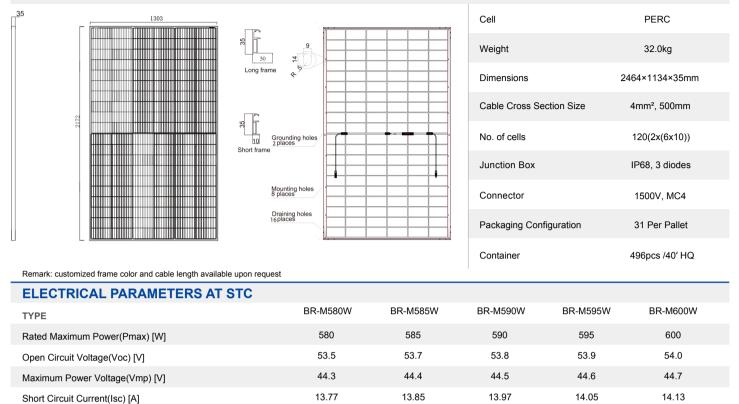
### **BR SOLAR**

## BR-M580-600W

**SPECIFICATIONS** 

PERC

#### **MECHANICAL DIAGRAMS**



Remark: Electrical data in this catalog do not refer to a single module and they are not part of the offer. They only serve for comparison among different module types.

13.09

20.7

13.18

20.9

ELECTRICAL PARAMETERS AT NOCT							
ТҮРЕ	BR-M580	BR-M585	BR-M590	BR-M595	BR-M600		
Rated Max Power(Pmax) [W]	432	435	439	443	447		
Open Circuit Voltage(Voc) [V]	50.5	50.6	50.8	50.9	51.0		
Max Power Voltage(Vmp) [V]	41.3	41.4	41.5	41.7	41.2		
Short Circuit Current(Isc) [A]	11.12	11.19	11.27	11.35	11.43		
Max Power Current(Imp) [A]	10.47	10.51	10.59	10.63	10.67		
NOCT	Irradiance 800W/m², ambient temperature 20°C, wind speed 1m/s, AM1.5G						

#### **OPERATING CONDITIONS**

13.36

21.3

13.45

21.5

Maximum System Voltage	1500V DC(IEC)			
Operating Temperature	-40°C~+85°C			
Maximum Series Fuse	25A			
Maximum Static Load, Front	5400Pa			
Maximum Static Load,Back	2400Pa			
NOCT	45±2°C			
Application Class	Class A			

#### **CHARACTERISTICS**

Maximum Power Current(Imp) [A]

Temperature Coefficient of Isc(a\_Isc)

Temperature Coefficient of  $Voc(\beta_Voc)$ 

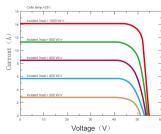
Temperature Coefficient of Pmax(y Pmp)

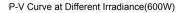
Module Efficiency [%]

Power Tolerance

STC

I-V Curve at Different Irradiance(600W)





13.27

21.1

0~+5W

+0.05%/°C

-0.27%/°C

-0.35%/°C

Irradiance 1000W/m², cell temperature 25°C, AM1.5G

