



KEY FEATURES



5 Busbar solar cell adopts new technology to improve the efficiency of modules, offers a better aesthetic appearance, making it perfect for rooftop installation.



IP68 junction box for long-term weather endurance.



Heavy snow load up to 5400 Pa. Wind load upto 2400Pa.



Our high-transmission glass features a unique anitreflective coating that directs more light on the solar cells, resulting in a higher energy yield.



First choice for millions of banks and investors, this size is well-suited for almost all PV applications.



Higher module conversion efficiency(up to 19%) benefit from Passivated Emmiter Rear Contact (PERC) technology



Positive tolerance of up to 3% delivers higher output reliability.



100% In-House automatic manufacturing.



Certified for PID free modules.



Advanced glass and solar cell surface texturing allow for excellent performance in low-light environments.

ISO9001:2015, ISO 14001:2004, OHSAS 18001:2007 certified company IEC61215, IEC61730, IEC62804(PID), IEC61701, IEC62716, IEC61853 certified products



















Electrical Parameters at Standard Test Conditions STC & NOCT

| Model Type | LE18 | M295 | LE18 | M300 | LE18 | M305 | LE18 | M310 | LE18 | M315 |
|-------------------------------|-------|--------|-------|--------|-------|--------|-------|--------|-------|--------|
| model type | STC | NOCT |
| Power Output Pmax (W) | 295 | 220.66 | 300 | 224.40 | 305 | 228.14 | 310 | 231.88 | 315 | 235.62 |
| Voltage at Pmax V mpp (V) | 32.75 | 30.62 | 33.06 | 30.91 | 33.4 | 31.23 | 33.73 | 31.54 | 34.06 | 31.85 |
| Current at Pmax I mpp (I) | 9.01 | 7.21 | 9.08 | 7.26 | 9.14 | 7.31 | 9.2 | 7.35 | 9.25 | 7.40 |
| Open-circuit Voltage VOC (V) | 38.42 | 36.11 | 38.94 | 36.60 | 39.23 | 36.88 | 39.6 | 37.22 | 39.85 | 37.46 |
| Short-circuit Current ISC (I) | 9.53 | 7.66 | 9.56 | 7.68 | 9.64 | 7.74 | 9.71 | 7.80 | 9.76 | 7.84 |
| Module Efficiency % (%) | 18 | .14 | 18. | 44 | 18 | .75 | 19 | .06 | 19 | .36 |

STC : 1000 W/m² irradiance, 25°C cell temperature, AM 1.5g spectrum according to EN 60904-3. NOCT : 800 W/m² irradiance, ambient temperature 20°C, wind speed 1 m/sec

Thermel Characteristics

| Nominal Operating Cell Temperature | NOCT | °C | 46+/-2 |
|------------------------------------|------|------|--------|
| Temperature Coefficient of Pmax | γ | %/°C | -0.350 |
| Temperature Coefficient of VOC | β | %/°C | -0.301 |
| Temperature Coefficient of ISC | а | %/°C | 0.05 |

Operating Conditions

| · · · · · · · · · · · · · · · · · · · | | | | |
|---|------------------|--|--|--|
| Max. System Voltage | 1500Vdc | | | |
| Max. Series Fuse Rating | 15A | | | |
| Limiting Reverse Current | 20A | | | |
| Operating Temperature Range | -40°c to 85°c | | | |
| Max. Static Load, Front | 5400Pa | | | |
| Max. Static Load, Back (e.g., wind) | 2400Pa | | | |
| Max. Hailstone Impact (diameter / velocity) | 25mm / 23.3 m /s | | | |

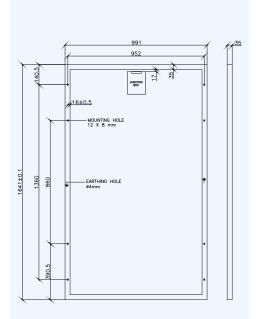
Mechanical Data

| Dimensions (L / W / H) | 1641mm / 991mm / 35mm |
|--|--|
| Weight | 18.3kg |
| Front Cover (material / thickness) | AR coated high transmission low iron tempered glass / 3.2 mm |
| Cell (qty. / material / dim./no. of busbars) | 60 / PERC Monocrystalline Silicon/ 156.75mm x 156.75mm / 5BB |
| Encapsulate (material) | Ethylene vinyl acetate (EVA) |
| Backsheet | UV Protected |
| Frame (material / color) | Anodized aluminum alloy / silver |
| Junction Box (protection degree) | IP68, 3 bypass diodes |
| Cable (length / cross-sectional area) | 1200mm / 4mm2 |
| Plug Connector (type / protection degree) | MC4 / IP68 |

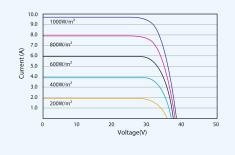
Packaging Specifications

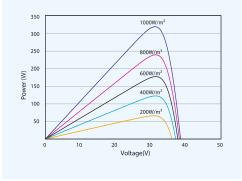
| Number of Modules Per Pallet | 30 |
|--------------------------------------|--------------------------|
| Number of Pallets per 40' Container | 28 |
| Packaging Box Dimensions (L / W / H) | 1685mm / 1115mm / 1150mm |
| Box Weight | 600kg |

Engineering Drawing (mm)

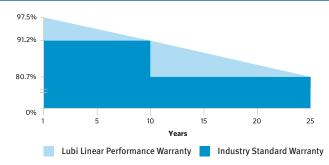


Electrical Performance





Linear Performance Warranty



- 90% of the specified minimum output of the module for a 10 years period
- 80% of the specified minimum output of the module for a 25 years period
- 10-year product warranty
- 25-year linear performance warranty

Electrical Parameters at Standard Test Conditions STC & NOCT

| Model Type | LE24 | M360 | LE24 | M365 | LE24 | M370 | LE24 | M375 | LE24 | M380 |
|-------------------------------|-------|--------|-------|--------|-------|--------|-------|--------|-------|--------|
| model type | STC | NOCT |
| Power Output Pmax (W) | 360 | 269.28 | 365 | 273.02 | 370 | 276.76 | 375 | 280.50 | 380 | 284.24 |
| Voltage at Pmax V mpp (V) | 39.65 | 37.07 | 39.95 | 37.35 | 40.28 | 37.66 | 40.59 | 37.95 | 40.78 | 38.13 |
| Current at Pmax I mpp (I) | 9.09 | 7.26 | 9.14 | 7.31 | 9.19 | 7.35 | 9.24 | 7.39 | 9.32 | 7.45 |
| Open-circuit Voltage VOC (V) | 46.85 | 44.04 | 47.08 | 44.26 | 47.37 | 44.53 | 47.73 | 44.87 | 47.21 | 44.38 |
| Short-circuit Current ISC (I) | 9.58 | 7.69 | 9.64 | 7.74 | 9.69 | 7.78 | 9.75 | 7.83 | 9.82 | 7.89 |
| Module Efficiency % (%) | 18. | 52 | 18 | .78 | 19 | .03 | 19 | .29 | 19 | .55 |

STC : 1000 W/m² irradiance, 25°C cell temperature, AM 1.5g spectrum according to EN 60904-3. NOCT : 800 W/m² irradiance, ambient temperature 20°C, wind speed 1 m/sec

Thermel Characteristics

| Nominal Operating Cell Temperature | NOCT | °C | 46+/-2 |
|------------------------------------|------|------|--------|
| Temperature Coefficient of Pmax | γ | %/°C | -0.350 |
| Temperature Coefficient of VOC | β | %/°C | -0.301 |
| Temperature Coefficient of ISC | а | %/°C | 0.05 |

Operating Conditions

| Max. System Voltage | 1500Vdc |
|---|------------------|
| Max. Series Fuse Rating | 15A |
| Limiting Reverse Current | 20A |
| Operating Temperature Range | -40°c to 85°c |
| Max. Static Load, Front | 5400Pa |
| Max. Static Load, Back (e.g., wind) | 2400Pa |
| Max. Hailstone Impact (diameter / velocity) | 25mm / 23.3 m /s |

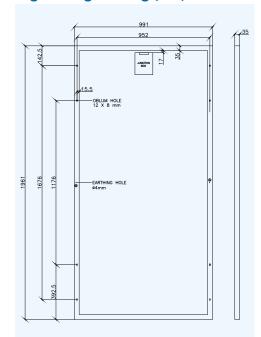
Mechanical Data

| Dimensions (L / W / H) | 1961mm / 991mm / 35mm |
|--|--|
| Weight | 21.5kg |
| Front Cover (material / thickness) | AR coated high transmission low iron tempered glass / 3.2 mm |
| Cell (qty. / material / dim./no. of busbars) | 72 / PERC Monocrystalline Silicon/ 156.75mm x 156.75mm / 5BB |
| Encapsulate (material) | Ethylene vinyl acetate (EVA) |
| Backsheet | UV Protected |
| Frame (material / color) | Anodized aluminum alloy / silver |
| Junction Box (protection degree) | IP68, 3 bypass diodes |
| Cable (length / cross-sectional area) | 1200mm / 4mm2 |
| Plug Connector (type / protection degree) | MC4 / IP68 |

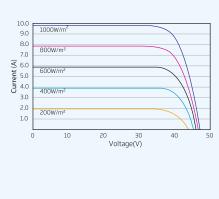
Packaging Specifications

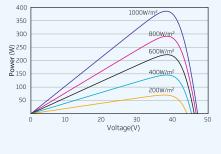
| Number of Modules Per Pallet | 30 |
|--------------------------------------|--------------------------|
| Number of Pallets per 40' Container | 24 |
| Packaging Box Dimensions (L / W / H) | 2005mm / 1115mm / 1150mm |
| Box Weight | 700kg |

Engineering Drawing (mm)

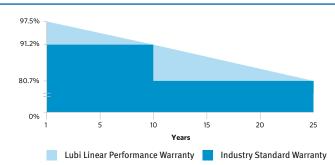


Electrical Performance





LINEAR PERFORMANCE WARRANTY



- 90% of the specified minimum output of the module for a 10 years period
- 80% of the specified minimum output of the module for a 25 years period
- 10-year product warranty
- 25-year linear performance warranty













MANUFACTURING FACILITY

150 MW Fully Automatic Line

- PV module range from 5 Wp to 335 Wp
- Facility spread over 80,000 sq ft area
- CB Report for IEC 61215, 61730 1-2
- ISO 9001-2015, ISO 14001 & OHSAS 18001 certified company
- MNRE & STQC Approval

QUALITY ASSURANCE

- High quality control standards
- High quality Component from International Supplier
- Enhanced reliability through use of distinctive encapsulant and back sheet
- PID free modules (85°C / 85RH for 288hrs)
- Optimized edge clearance for high quality rugged design
- 2x100 % Electroluminescence checking to ensure defect free modules.
- 100%In-line hi-pot testing (H.V+GB+IR)
- High FF for improved energy conversion efficiency
- Torsion and corrosion resistant with anodized aluminum frame
- Unique design of back-sheet for high resistance to moisture ingress

APPLICATION

- Megawatt Installation
 - Solar Farms: 1MW to 50MW
- Rooftop Installation
 - Manufacturing Unit
 - Commercial office
 - Housing / Domestic power packs

- Emergency Backup
- Rural Power
- Solar Pumping applications
- Telecommunication
 - Cell Tower
- On-grid large scale utility systems



Lubi Electronics

Sardar Patel Ring Road, Nr. Karai Gam Patia, Nana Chiloda, Dist.: Gandhinagar - 382 330. Gujarat, INDIA Tel.: +91-79-6674 5300 Fax: +91-79-6674 5599 E-mail: info@lubisolar.com / export@lubisolar.com Website: www.lubisolar.com