


THIP Series 120-CELL HALF-CUT MONOCRYSTALLINE SOLAR MODULE

JDXXX-DE17S(13) 360-385Watt



JDSolar Delivers Reliable Performance Over Time

- · Lead manufacturer of crystalline silicon photovoltaic modules
- Automatic production line and world-class technology
- Long-term reliability tests
- 3 EL inspection ensuring defect-free solar modules
- Rigorous quality control to meet the international quality standard: ISO9001;ISO18001 and ISO45001
- Tested for harsh environments (salt mist, ammonia corrosion and sand blowing testing: IEC 61701, IEC 62716, DIN EN 60068-2-68)

Linear Performance Warranty



Special Cell Design

The unique cell design leads to reduced electrodes resistance and raised cells efficiency Residual stress reduction can be more even, reducing the micro-cracks and hotspot risks



9 BB



IP68 Rated Junction Box

The IP68 rated junction box ensures an outstanding waterproof level, supprots installations in all orientations and reduces stress on the cabels, high reliable performance, low resistance connectors ensure maximum output for the highest energy production

🕀 www.jidisolar.com



THIP Series 120-CELL HALF-CUT MONOCRYSTALLINE SOLAR MODULE

Electrical Data(STC)

Maximum Power	Pmax(W)	360	365	370	375	380	385
Maximum Power Voltage	Vmp(V)	34.2	34.4	34.6	34.8	35.0	35.2
Maximum Power Current	Imp(A)	10.52	10.61	10.69	10.78	10.86	10.94
Open Circuit Voltage	Voc(V)	40.7	40.9	41.1	41.3	41.5	41.7
Short Circuit Current	Isc(A)	11.25	11.34	11.42	11.51	11.59	11.67
Module Efficiency	(%)	19.8	20.0	20.3	20.6	20.9	21.1
Output Power Tolerance	(W)				0~+5		

STC: 1000W/m2 Irradiation,25°C Module Temperature and and AM 1.5g Spectrum

Electrical Data(NOCT)

Maximum Power	Pmax(W)	270	274	278	282	286	290
Maximum Power Voltage	Vmp(V)	31.8	32.0	32.2	32.4	32.6	32.8
Maximum Power Current	Imp(A)	8.49	8.56	8.63	8.70	8.77	8.84
Open Circuit Voltage	Voc(V)	38.6	38.8	39.0	39.2	39.4	39.6
Short Circuit Current	Isc(A)	8.99	9.07	9.15	9.23	9.31	9.39

NOCT: 800W/m2 Irradiation,20°C Ambient Temperature and and Wind Speed 1m/s

Mechanical Characteristics

Number of Cells(Half-cut)	120(12x10)
Dimension LxWxH(mm)	1755x1038x35 (69.09x40.87x1.38 inch)
Weight(kg)	19.2(42.3lb)
Front Glass	3.2mm High Transmission, Coated Tempered Glass
Back-sheet	White
Frame	Silver White, Anodized Aluminum Alloy
Junction Box	IP68 Rated
Cable	TUV,1x4mm2;Anode:300mm,Cathode:300mm
Number of Diodes	3
Wind/Snow Load	2400Pa/5400Pa
Connectors	MC Compatible

For more details please check the installation manual of JDSOLAR

Temperature Ratings

Nominal Operating Cell Temperature(NOCT)	44±2°C
Temperature Coefficient of Isc	+0.05%/°C
Temperature Coefficient of Voc	-0.30%/°C
Temperature Coefficient of Pmax	-0.39%/°C

Packing Configuration

Module per Pallet	31PCS
Module per Stack	62PCS
Module per Container(20feet)	186PCS
Module per Container(40feet)	806PCS

Contact us for More Information

website:www.jidisolar.com email: sales13@jidisolar.com

Maximum Ratings

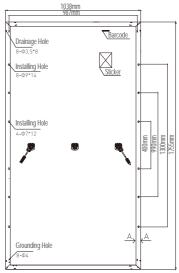
	Operating Temperature	-40 to +85°C
°C	Maximum System Voltage	1000V DC
°C		1500V DC-(H)
°C	Maximum Series Fuse Rating	20A

Optional

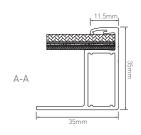
S	Connectors	Original MC
S	Cable Length	🗌 1400mm
CS	Frame	Black
CS	Back-sheet	Black
	&	

JDXXX-DE17S(13) 360-385Watt

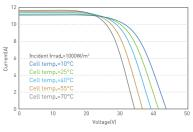
Module Dimension



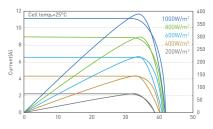
Back View



I-V Curve at Different Temperature(385W)



I-V/P-V Curve at Different Irradiation (385W)



Noting:READ THE INSTALLATION MANUAL BEFORE USING THE PRODUCT

Light runs through all families, sincerity across the world