



### ESM210S-125 MONOCRYSTALLINE SOLAR MODULE



High module conversion efficiency, through superior manufacturing technology



Easy installation and handling for various applications



Entire module certified to withstand high wind loads (2400 Pa) and snow loads (5400 Pa)



ISO9001,OHSAS18001, ISO14001





# An EverExceed high-power residential solar module isan aesthetic addition to most roofs

### ENGINEERING EXCELLENCE

The perfect combination of high performance and design

### **ADVANCEDAESTHETICS**

Has an elegant appearance that blends beautifully with your home roof line

### DURABLE

Provides long life and enhanced cell performance

### HIGH PERFORMANCE

Uses advanced surface texturing to improve efficiency



EverExceed PV modules offer BTS-leading performance for a variety of applications

### **Power your application**

When you choose EverExceed ,you get more well-engineered products, you also get our proven reliability, outstanding customer service and the assurance of our 25-year limited warranty

### www.everexceed.com

# ESM210S-125



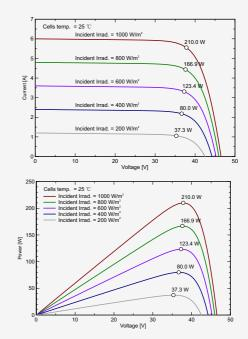
## 210 Watt

Electrical Characteristics	
Type of Cell	Monocrystalline silicon
Cell Size(mm)	125x125mm
Module Efficiency (%)	16. 45%
Cell Configuration	72(6x12)
Size of module (mm)	1580x808x35mm
Weight per piece (Kg)	13.2Kg
Maximum power (Wp)	210W
Maximum power voltage (V)	37.5V
Maximum power current (A)	5.6A
Open circuit voltage (V)	45.5V
Short circuit current (A)	5.99A
Tolerance of Pmax	0~+5W

### **Standard Operating Conditions**

Maximum system voltage (V)	1000V
Temperature coefficients of Isc (%)	0.05 %/°C
Temperature coefficients of Voc (%)	-0.31%/°C
Temperature coefficients of Pm (%)	-0.41%/°C
NOCT(℃)	45℃±2℃
Temperature range	-40°C to +85°C
Surface maximum load capacity	60m/s (200kg/sq.m)
Series fuse rating	12A

### Characteristics(Module I-V Graph 210W)

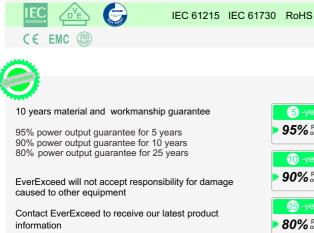


STC: Irradiance 1000W/m<sup>2</sup>,Module temperature 25°C,AM1.5 spectrum.

### **Other Characteristics**

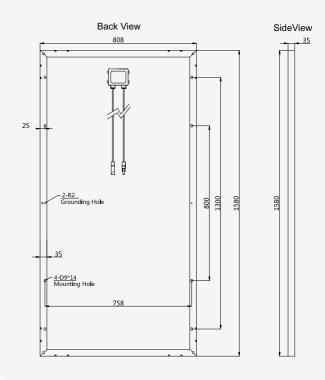
Junction box type	Ip67 rated
Connectors and cables type	4mm <sup>2</sup>
Length of cables (mm)	900mm
Frame (material, corners, etc.)	Anodized aluminum alloy
Glass	High transmissivity low-iron 3.2 mm toughened glass
FF (%)	≥77.1%

### **QUALIFICATIONS**





### Dimension



### ©Copyright 2017 EverExceed Corporation