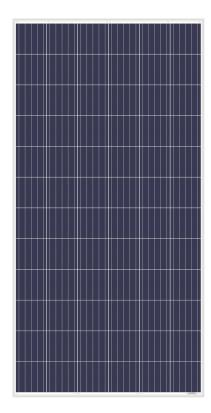


DOUBLE GLASS MODULE



ADVANCED PERFORMANCE & PROVEN ADVANTAGES

- High module conversion efficiency up to 17.64% by using high efficient solar cells and advanced manufacturing technology.
- Lower annual power degradation and higher energy yield during the module's lifetime.
- High load-bearing capacity which can withstand wind loads up to 2400Pa and snow loads up to 5400Pa.
- Excellent reliability and durability against extreme environmental conditions (high resistance to salt mist, ammonia, sand, acid and alkali, etc.).
- Potential induced degradation (PID) free.
- Positive power tolerance of 0 ~ +3 %.

CERTIFICATIONS

- IEC61215, IEC61730, CE
- ISO9001:2008: Quality management system
- ISO14001:2004: Environmental management system
- OHSAS18001:2007: Occupational health and safety management system

Passionately

committed to

SPECIAL WARRANTY

- 12 years limited product warranty.
- Limited linear power warranty: 30 years 83% of the nominal power output.

delivering innovative

energy solution









ELECTRICAL CHARACTERISTI	CS AT STC				
Maximum Power (P _{max})	325W	330W	335W	340W	345W
Open Circuit Voltage (Voc)	46.2V	46.4V	46.6V	46.8V	47.0V
Short Circuit Current (I _{SC})	9.16A	9.24A	9.32A	9.40A	9.48A
Voltage at Maximum Power (V_{mp})	37.6V	37.8V	38.0V	38.2V	38.4V
Current at Maximum Power (Imp)	8.65A	8.74A	8.82A	8.91A	8.99A
Module Efficiency (%)	16.61	16.87	17.12	17.38	17.64
Operating Temperature		-40°C to +85°C			
Maximum System Voltage		1000V DC/1500V DC			
Fire Resistance Rating		Class A (IEC61730)			
Maximum Series Fuse Rating		20A			

STC: Irradiance 1000W/m², Cell temperature 25°C, AM1.5

ELECTRICAL CHARACTERISTICS AT NOCT					
Maximum Power (P _{max})	242W	246W	250W	254W	258W
Open Circuit Voltage (Voc)	42.6V	42.8V	43.0V	43.2V	43.4V
Short Circuit Current (Isc)	7.42A	7.48A	7.54A	7.60A	7.66A
Voltage at Maximum Power (V _{mp})	34.2V	34.4V	34.6V	34.8V	35.0V
Current at Maximum Power (Imp)	7.08A	7.16A	7.23A	7.30A	7.38A


NOCT: Irradiance 800W/m², Ambient temperature 20°C, Wind Speed 1 m/s


MECHANICAL CHARACTERISTICS			
Cell type	Polycrystalline 6inch		
Number of cells	72 (6x12)		
Module dimensions	1972x992x5mm (Without junction box)		
Weight	23.3kg		
Front Glass	2mm Tempered glass with AR coating		
Back Glass	2mm Tempered glass/2mm Ceramic coated glass		
Junction box	IP68, 3 diodes		
Cable	4mm ²		
Connector	MC4 or MC4 compatible		

TEMPERATURE CHARACTERISTICS		
Nominal Operating Cell Temperature (NOCT)	45°C±2°C	
Temperature Coefficients of P _{max}	-0.39%/°C	
Temperature Coefficients of V _{OC}	-0.30%/°C	
Temperature Coefficients of I _{SC}	0.05%/°C	

PACKAGING		
Standard packaging	38pcs/pallet	
Module quantity per 20' container	190pcs	
Module quantity per 40' container	836pcs	

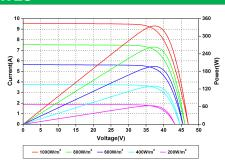
ENGINEERING DRAWINGS



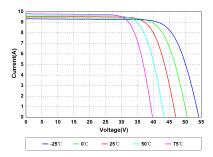


Specifications in this datasheet are subject to change without prior notice.

IV CURVES



Current-Voltage and Power-Voltage Curves at Different Irradiances



Current-Voltage Curves at Different Temperatures