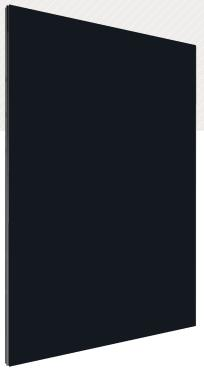


First Solar Series 6 CuRe

ADVANCED THIN FILM SOLAR TECHNOLOGY

MODULE DATASHEET



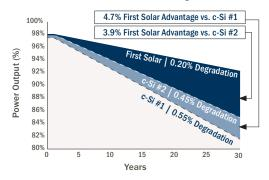
450-480 Watts Up to 19.0% Efficiency

INDUSTRY'S BEST WARRANTED DEGRADATION RATE¹

98% WARRANTY START POINT

0.2% WARRANTED ANNUAL DEGRADATION RATE

First Solar Lifetime Energy Advantage From 30 Year Warranted Annual Power Degradation



- · 30-Year Linear Performance Warranty
- · 12-Year Limited Product Warranty
- Industry's first and only Cell Cracking Warranty

HIGH-POWER PV MODULES

First Solar Series 6 CuRe modules represent the next evolutionary leap forward in thin film module design. Built on the Series 6 *Plus* platform, Series 6 CuRe modules deliver the same industry-leading quality and reliability, along with improved efficiency, unmatched lifetime energy performance, and lower LCOE for a superior return on investment.



HIGHEST LIFETIME ENERGY

- More energy produced per nameplate watt over its lifetime compared to c-Si due to a superior degradation rate, temperature coefficient, spectral response and shading behavior
- No power loss from LID or LeTID mechanisms that affect c-Si modules
- Anti-reflective coated glass enhances energy production



INNOVATIVE MODULE DESIGN

- Under-mount frame provides the cleaning and snow-shedding benefits of a frameless module while protecting edges against breakage
- Innovative SpeedSlots[™] combine the robustness of bottom mounting with the speed of top clamping while utilizing fewer fasteners to achieve the industry's fastest installation times and lowest mounting hardware costs
- Dual junction box design optimizes module-to-module connections and eliminates the need for wire management



BEST IN-CLASS RELIABILITY & DURABILITY

- Manufactured under one roof with 100% traceable QA/QC
- Independently tested and certified for reliable performance that exceeds IEC standards in high temperature, high humidity, extreme desert and coastal applications
- Inherently immune to and warranted against power loss from cell cracking
- Durable glass/glass construction



BEST ENVIRONMENTAL PROFILE

- Fastest energy payback time in the industry
- Carbon footprint that is 2.5X lower and a water footprint that is 3X lower than mono crystalline silicon panels on a life cycle basis
- Global PV module recycling services available through First Solar or customer-selected third-party

MODEL TYPES: FS-6XXX-C / FS-6XXXA-C / FS-6XXX-C-I / FS-6XXXA-C-I (XXX = NOMINAL POWER)

Nominal Power³ (-0/+5%) P _{MAX} (W) 450 455 460 465 470 475 480 Efficiency (%) % 17.9 18.1 18.3 18.5 18.7 18.9 19.0 Cell Efficiency (%) % 19.3 19.5 19.7 19.9 20.1 20.3 20.5 Voltage at P _{MAX} V _{MAX} (V) 179.9 181.0 182.2 183.4 184.6 185.8 187.0 Current at P _{MAX} I _{MAX} (A) 2.50 2.51 2.52 2.54 2.55 2.56 2.57 Open Circuit Voltage V _{OC} (V) 221.7 222.4 223.1 223.9 224.6 225.3 226.0 Short Circuit Current I _{SC} (A) 2.66 2.66 2.66 2.67 2.67 2.67 2.67 Maximum System Voltage V _{SYS} (V) 1500 ⁵ Limiting Reverse Current I _R (A) 5.0	RATINGS AT STANDARD TEST CONDITIONS (1000W/m², AM 1.5, 25°C)²								
Cell Efficiency (%)	Nominal Power ³ (-0/+5%)	P _{MAX} (W)	450	455	460	465	470	475	480
Voltage at P _{MAX} V _{MAX} (V) 179.9 181.0 182.2 183.4 184.6 185.8 187.0 Current at P _{MAX} I _{MAX} (A) 2.50 2.51 2.52 2.54 2.55 2.56 2.57 Open Circuit Voltage V _{OC} (V) 221.7 222.4 223.1 223.9 224.6 225.3 226.0 Short Circuit Current I _{SC} (A) 2.66 2.66 2.66 2.67 2.67 2.67 2.67 Maximum System Voltage V _{SYS} (V) 1500 ⁵ Limiting Reverse Current I _R (A) 5.0	Efficiency (%)	%	17.9	18.1	18.3	18.5	18.7	18.9	19.0
Current at P _{MAX} I _{MAX} (A) 2.50 2.51 2.52 2.54 2.55 2.56 2.57 Open Circuit Voltage V _{OC} (V) 221.7 222.4 223.1 223.9 224.6 225.3 226.0 Short Circuit Current I _{SC} (A) 2.66 2.66 2.66 2.67 2.67 2.67 2.67 Maximum System Voltage V _{SYS} (V) 1500 ⁵ Limiting Reverse Current I _R (A) 5.0	Cell Efficiency (%)	%	19.3	19.5	19.7	19.9	20.1	20.3	20.5
Open Circuit Voltage V _{OC} (V) 221.7 222.4 223.1 223.9 224.6 225.3 226.0 Short Circuit Current I _{SC} (A) 2.66 2.66 2.66 2.67 2.67 2.67 2.67 Maximum System Voltage V _{SYS} (V) 1500 ⁵ Limiting Reverse Current I _R (A) 5.0	Voltage at P _{MAX}	V _{MAX} (V)	179.9	181.0	182.2	183.4	184.6	185.8	187.0
Short Circuit Current I _{SC} (A) 2.66 2.66 2.66 2.67 2.67 2.67 2.67 Maximum System Voltage V _{SYS} (V) 1500 ⁵ Limiting Reverse Current I _R (A) 5.0	Current at P _{MAX}	I _{MAX} (A)	2.50	2.51	2.52	2.54	2.55	2.56	2.57
Maximum System Voltage V _{SYS} (V) 1500 ⁵ Limiting Reverse Current I _R (A) 5.0	Open Circuit Voltage	V _{oc} (V)	221.7	222.4	223.1	223.9	224.6	225.3	226.0
Limiting Reverse Current I _R (A) 5.0	Short Circuit Current	I _{SC} (A)	2.66	2.66	2.66	2.67	2.67	2.67	2.67
	Maximum System Voltage	V _{SYS} (V)	1500 ⁵						
Maximum Series Fuse I _{CF} (A) 5.0	Limiting Reverse Current	I _R (A)	5.0						
	Maximum Series Fuse	I _{CF} (A)	5.0						

RATINGS AT NOMINAL OPERATING CELL TEMPERATURE OF 45°C (800W/m², 20°C air temperature, AM 1.5, 1m/s wind speed)²								
Nominal Power	P _{MAX} (W)	339.8	343.7	347.4	351.1	354.9	358.6	362.5
Voltage at P _{MAX}	V _{MAX} (V)	168.2	169.3	170.3	172.1	173.1	174.1	175.1
Current at P _{MAX}	I _{MAX} (A)	2.02	2.03	2.04	2.04	2.05	2.06	2.07
Open Circuit Voltage	V _{oc} (V)	211.0	211.7	212.4	213.1	213.8	214.5	215.2
Short Circuit Current	I _{SC} (A)	2.14	2.15	2.15	2.15	2.15	2.15	2.16

TEMPERATURE CHARACTERISTICS		
Module Operating Temperature Range	(°C)	-40 to +85
Temperature Coefficient of P _{MAX}	T _K (P _{MAX})	-0.28%/°C [Temperature Range: 25°C to 75°C]
Temperature Coefficient of V _{oc}	T _K (V _{oc})	-0.24%/°C
Temperature Coefficient of I _{sc}	T _K (I _{sc})	+0.04%/°C

CERTIFICATIONS AND TESTS 4

IE(

61215:2016 & 61730-1:2016⁵, CE 61701 Salt Mist Corrosion 60068-2-68 Dust and Sand Resistance

UL

UL 61730 1500V Listed

REGIONAL CERTIFICATIONS

InMetro SII BIS

MyHijau

Buy American Act (BAA) Compliant

EXTENDED DURABILITY TESTS

ANSI/CAN/CSA-C450-18 Long-Term Sequential Thresher Test PID Resistant

QUALITY & EHS

ISO 9001:2015 ISO 14001:2015

ISO 45001:2018

ISO 14064-3:2006

EPEAT Silver Registered







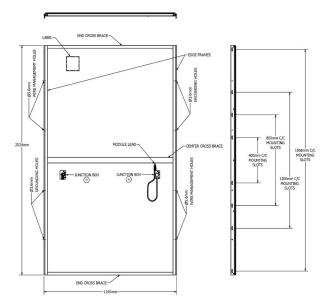




MECHANICAL DESCRIPTION	
Length	2024mm
Width	1245mm
Area	2.52m ²
Module Weight	34.9kg (FS-6XXX-C / FS-6XXXA-C) 34.2kg (FS-6XXX-C-I / FS-6XXXA-C-I)
Leadwire ⁶	2.5mm ² , 733mm (+) & Bulkhead (-)
Connectors	TE Connectivity PV4-S, MC4-EVO 2, or alternate
Junction Box	IP68 Rated
Bypass Diode	N/A
Cell Type	Thin film CdTe semiconductor, up to 264 cells
Frame Material	Anodized Aluminum
Front Glass	Heat strengthened
Back Glass	Heat strengthened
Encapsulation	Laminate material with edge seal
Frame to Glass Adhesive	Silicone
Load Rating ^{7,8}	2400Pa

PACKAGING INFORMATION					
Model Type	Modules Per Pack	Packs per 40' Container			
FS-6XXX-C / FS-6XXXA-C	27	18			
FS-6XXX-C-I / FS-6XXXA-C-I	29	18			

MECHANICAL DRAWING



Install in portrait only

- 1 Limited power output and product warranties subject to warranty terms and conditions
- 2 $\,$ All ratings $\pm 10\%,$ unless specified otherwise. Specifications are subject to change
- 3 Measurement uncertainty applies 4 Testing Certifications/Listings pending
- 5 IEC 61730-1: 2016 Class II
- 6 Leadwire length from junction box exit to connector mating surface
- 7 1500Pa tentative load rating for 1956mm mounting slots. Higher loads may be acceptable, subject to testing
- 8 Model Types FS-6XXX-C-I and FS-6XXXA-C-I meet UL 61730 with a reduced mechanical design load.

 Consult Module User Guide for additional details

Disclaimer

The information included in this Module Datasheet is subject to change without notice and is provided for informational purposes only. No contractual rights are established or should be inferred because of user's reliance on the information contained in this Module Datasheet. Please refer to the appropriate Module User Guide and Module Product Specification document for more detailed technical information regarding module performance, installation and use.

First Solar and the First Solar logo are trademarks of First Solar, Inc., registered in the U.S. and other countries. Series 6 Plus, CuRe, and Series 6 CuRe are trademarks of First Solar, Inc.