





LOW ELECTRICITY GENERATION COSTS

Higher yield per surface area, lower BOS costs, higher power classes, and an efficiency rate of up to 21.31%.



INNOVATIVE ALL-WEATHER TECHNOLOGY

Optimal yields, whatever the weather with excellent low-light and temperature behaviour.



ENDURING HIGH PERFORMANCE

Long-term yield security with Anti LID Technology, Anti PID Technology1, Hot-Spot Protect and Traceable Quality.



EXTREME WEATHER RATING

High-tech aluminium alloy frame, certified for high snow (5400Pa) and wind loads (2400Pa).



A RELIABLE INVESTMENT

Inclusive 12-year product warranty and 25-year linear performance warranty.



STATE OF THE ART MODULE TECHNOLOGY

INE combines cutting edge cell separation and innovative wiring with INE Technology.

THE IDEAL SOLUTION FOR:

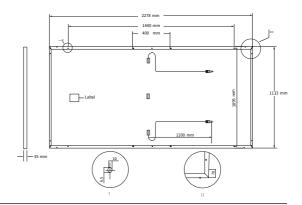






MECHANICAL SPECIFICATION

Format	2278mm×1133mm×35mm			
Weight	28kg			
Front Cover	3.2mm Anti-reflective,			
	AR Coated and Heat Tempered Solar Glass			
Back Cover	Composite film			
Frame	Silver Anodized Aluminium Alloy(Black Available)			
Cell	6*24 Mono PERC 182*91mm solar half cells			
Junction box	IP 68 rated			
Cable	Photovoltaic Technology cable 4.0mm²			
Connector	MC4 Compatible			



ELECTRICAL CHARACTERISTICS

ELETRICAL DATA @STC		KE-530-72MDH	KE-535-72MDH	KE-540-72MDH	KE-545-72MDH	KE-550-72MDH		
MINIMUM PERFORMANCE AT STANDARD TEST CONDITIONS, STC¹ (POWER TOLERANCE +5 W / -0 W)								
Power at MPP	P _{MPP} (W)	530	535	540	545	550		
Short Circuit Current	I _{sc} (A)	13.79	13.87	13.96	14.04	14.13		
Open Circuit Voltage	$V_{oc}(V)$	49.02	49.18	49.34	49.5	49.65		
Current at MPP	I _{MPP} (A)	13.1	13.18	13.26	13.34	13.42		
Voltage at MPP	$V_{MPP}(V)$	40.47	40.6	40.73	40.86	40.99		
Efficiency	η _m (%)	20.54	20.73	20.93	21.12	21.31		

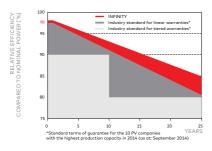
STC: Irradiannce 1000w/m², Cell Temperature 25°C, Air Mass AM1.5 according to EN 60904-3. Average efficiency reduction of 4.5% at 200W/m² according to EN 60904-1

MINIMUM PERFORMANCE AT NORMAL OPERATING CONDITIONS, NMOT

Power at MPP	$P_{MPP}(W)$	394	398	401	405	409
Short Circuit Current	I _{sc} (A)	11.14	11.2	11.27	11.34	11.41
Open Circuit Voltage	$V_{oc}(V)$	46.27	46.42	46.58	46.73	46.87
Current at MPP	I _{MPP} (A)	10.48	10.54	10.6	10.67	10.73
Voltage at MPP	$V_{MPP}(V)$	37.65	37.77	37.89	38.02	38.14

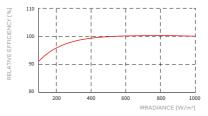
NOCT: Irradiance at 800W/ $\rm m^2$, Ambient Temperature 20 $\rm ^{\circ}C$, Wind Speed 1m/s.

KTECH PERFORMANCE WARRANTY



At least 98% of nominal power during first year. Thereafter max. 0.54% degradation per year. At least 93.1% of nominal power up to 10 years. At least 85% of nominal power up to 25 years.

All data within measurement toler ances. Full warranties in accordance with the warranty terms of the INE sales organisation of your respective country.



Typical module performance under low irradiance conditions in comparison to STC conditions (25°C, 1000W/m²).

TEMPERATURE COEFFICIENTS							
Temperature Coefficient of I _{SC}	α	[%/K]	+0.04	Temperature Coefficient of V _{oc}	β	[%/K]	-0.27
Temperature Coefficient of P _{MPP}	γ	[%/K]	-0.36	Nominal Module Operating Temperature	NMOT	[°C]	43±3

PROPERTIES FOR SYSTEM DESIGN

Maximum System Voltage	$V_{\scriptsize{\scriptsize{\scriptsize{SYS}}}}$	[V]	1500 (IEC)/1500 (UL)	PV module classification	Class II
Maximum Reverse Current	I _R	[A]	20	Fire Rating based on ANSI/UL 1703	C/TYPE 2
Max. Design Load, Push/Pull		[Pa]	3600 /1600	Permitted Module Temperature	-40°C - +85°C
Max. Test Load, Push/Pull		[Pa]	5400 /2400	on Continuous Duty	

Note: Installation instructions must be followed. See the installation and operating manual or contact our technical service department for further information on approved installation and use of this product.



ADD No.8-1, Yan Feng Road, Huishan, Wuxi, Jiangsu, China 214000 | EMAIL sales@ktechsolar.com

