

# LP 60 EH Prepress Technology Baler



## The baler

- · Robust design with highest possible reliability.
- · User and service friendly.
- · Optimized bale size and big feed opening.
- Unique pressure control of friction channel by means of two heavy duty pulling cylinders.
- · All exposed zones in high-tensile steel.
- · Press chamber floor in 20 mm high-tensile steel.
- Exchangeable high-tensile steel plates in press chamber and friction channel (option).
- · Friction channel in compact design for reduced wastage.
- Main press top and bottom with cam design for better sealing.
- Main press rolling on four heavy-duty wheels guided on wear rails.
- Main press with sturdy wear blocks on sides and top.
- Heavy duty bearings for the pre-press shaft.
- Detection system of the pre-press position during operation to secure a safe interlock of inspection hatches and protection covers.

### The pre-press technology

- Ensures that the material always produces a constant counter pressure in the main press chamber.
- Up to 50 % lower energy consumption compared to a baler without prepress.
- No knives on the main ram, no risk for material jamming between knives and press plate.
- All of the press force utilized for material compaction.
- Increased volume capacity of the machine; the number of prepressing operations may be determined depending on the material to be baled.
- Guarantees an even density throughout the bale = square bales.
- Makes it possible to bale big size material without using a shredder.
- Makes it possible to bale most recyclables to dense, square bales.
- · Low service and maintenance costs.

#### The hydraulics

- Main drive motor 37 or 45 kW.
- Oil level control system.
- Oil temperature transmitter oil temperature indicated on control panel screen.
- Oil cooler.
- Oil heater (optional).
- · All hydraulic components from well reputed, established suppliers.

#### The strapping

- · Strapping system with five vertical needles.
- Simple and reliable twisting unit with an eccentric drive, service friendly, easy access.
- The number of twistings and twisting force adjustable for an optimized relation between wire consumption and stability of the ready bale.
- · Very short pigtails (wire ends) no waste of wire.
- Wire guiding system for big wire coils.
- An additional strapping unit with three horizontal wires for maximum bale weight when baling PET bottles and other expandable materials (option).

## The control system

- PREMI 2.0 HMI Interface system with a fixed Internet connection for operation control and monitoring, presetting of 20 baling programmes.
- Easy operation with a I2" colour Touch Screen
- Quick couplings for quick and safe installation
- A photocell system for baler and conveyor control

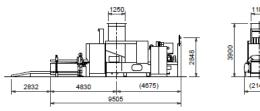
# LP 60 EH Dimensions

# Presona

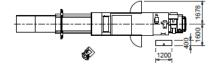
1210

έσi

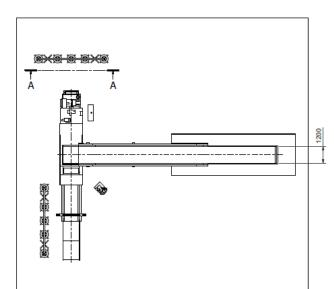
8850











Ċ

hф

7400

22

A-A (1:100)



Technical Data		LP 60 EHI	LP 60 EH2
Theoretical volume capacity	m³/h	690	900
Max volume capacity	m³/h	350	450
Weight capacity*	t/h	8 - 19	9 - 25
Feed opening L x W	mm	1250 x 1100	1250 x 1100
Bale size H x W (Length variable)	mm	750 x 1100	750 x 1100
Bale weight	kg/m³	420 - 570	420 - 570
No. of vertical strapping wires		5	5
Press force pre-press	t	25	25
Press force main press	t	60	60
Specific pressure	N/cm <sup>2</sup>	73	73
Max oil pressure	Bar	265	265
Oil tank capacity	Litres	1000	1000
Electric motor	kW	37	45
Oil cooler	kW	3,0 + 0,37	3,0 + 0,37
Machine weight	t	~ 18	~ 18

\* At a material pre-bale density of 30 - 100 Kg/m<sup>3</sup>

Performance rates and bale densities are subject to moisture, material pre-bale densities, feed rate and other variables when baling.

As part of our continuous product development, specifications are subject to change without notice.

Presona AB, PO Box 63, SE-273 22 Tomelilla, Sweden Tel: +46 (0) 417 19900 Email: sales@presona.com www.presona.com